Facilities Fall 19

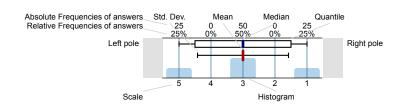
No. of responses = 470



Survey Results

Legend

Question text



n=No. of responses av.=Mean md=Median dev.=Std. Dev. ab.=Abstention

2. About You		
^{2.1)} What is your age group?		
19 or younger	155	n=469
20-24	100	
25-29	67	
30-34	41	
35-39	35	
40 or older	71	
^{2.2)} Sex		
Male	117	n=452
Female	335	
White	297	n=462
Black or African American	67	
Hispanic, Latino, or Spanish origin	41	
Asian ()	15	
American Indian or Alaska Native	38	
Native Hawaiian and Other Pacific Islander <u></u>	4	
2.4) Which do you have?		
GED	50	n=466
High School Diploma	386	
Neither	30	

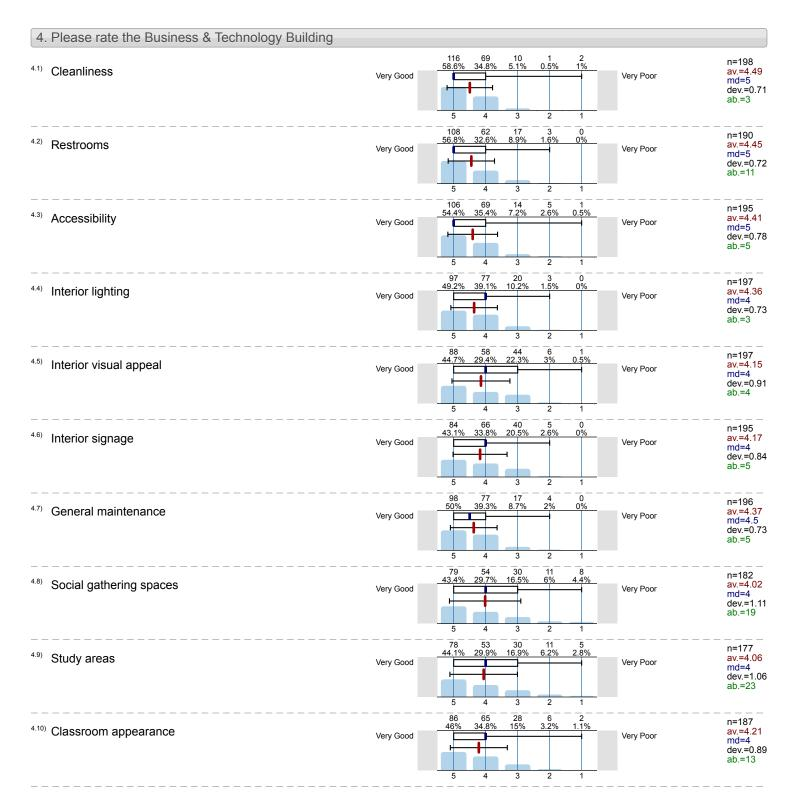
2.5)	Total college credit hours completed			
	0 (first semester student)		130	n=466
	1-15		75	
	16-30		63	
	31-45		50	
	46-60		41	
	61 or more		107	
2.6)	Which Academic Division is associated with your major?			
	Business & Information Technology		110	n=468
	Engineering & Science		42	
	Humanities		40	
	Social Sciences		69	
	Health Sciences		158	
	Unknown/Undecided		49	
2.7)	How many colleges other than Rose State College have you attended	 d?		
	0		254	n=464
	1		123	
	2 or more		87	
2.8)	When do you expect to graduate from Rose State College?			
	This semester	0	24	n=466
	Next semester		85	
	1 - 2 years		201	
	2 - 3 years		106	
	more than 3 years		26	
	Non-degree seeking		24	
3.	Your experiences on campus			
3.1)	Have you ever visited the Business & Information Technology Build	ing?		
	Yes		203	n=465
	No		262	
3.2)	Have you ever visited the Humanities Building?			
	Yes		340	n=464
	No		124	
3.3)	Have you ever visited the Social Sciences Building?			
	Yes		286	n=463
	No		177	

3.4)	Have you ever visited the Science & Math Building?			 	
		Yes	;	268	n=467
		No		199	
3.5)	Have you ever visited the Engineering Technology Building?				
		Yes		161	n=461
		No		300	
3.6)	Have you ever visited the Health Sciences Building ?				
		Yes		204	n=461
		No		257	
3.7)	Have you ever visited the Allied Dental Health Building?				n=460
		Yes		 42	11-400
		No		418	
3.8)	Have you ever visited the STEM Building ?			 	
	Trave you ever visited the STEM Building:	Yes		149	n=462
		No		313	
		NO		313	
3.9)	Have you ever visited the Hudiburg Communications Center ?			 	
		Yes		133	n=458
		No		325	
3.10)	Have you ever visited the Learning Resources Center/Library?				
		Yes	;	409	n=467
		No		58	
3.11)	Have you ever visited the Administration Building?				
		Yes		416	n=466
		No		50	
3.12)	Have you ever visited the Student Services Building ?				n=464
		Yes		384	
		No		80	
3.13)	Have you ever visited the Wellness Center?			 	
	• • • • • • • • • • • • • • • • • • • •	Yes		209	n=465
		No		256	

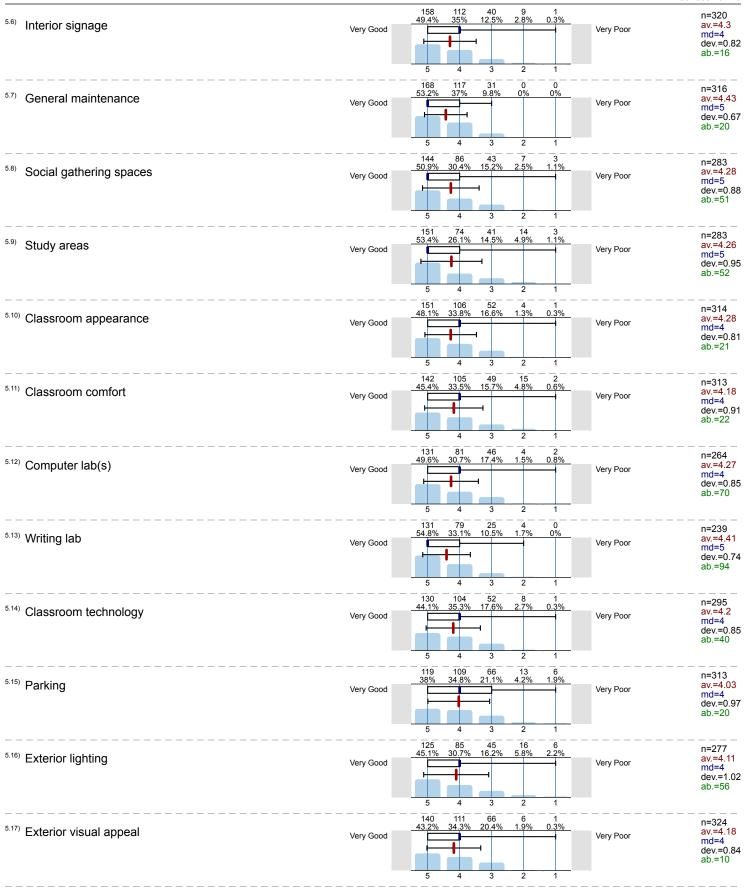
n=467



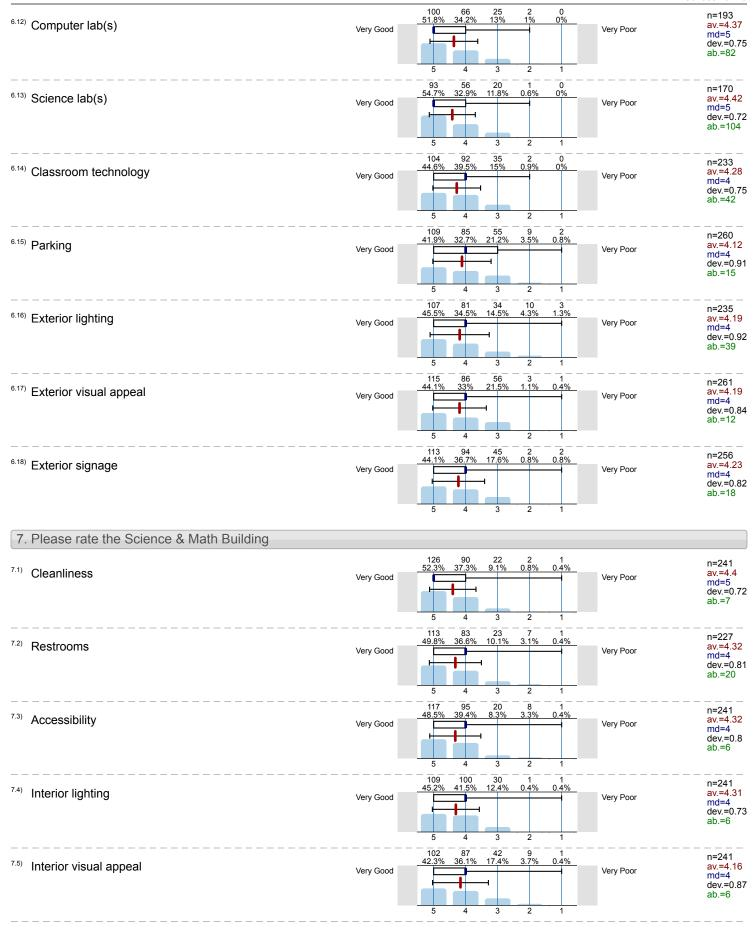


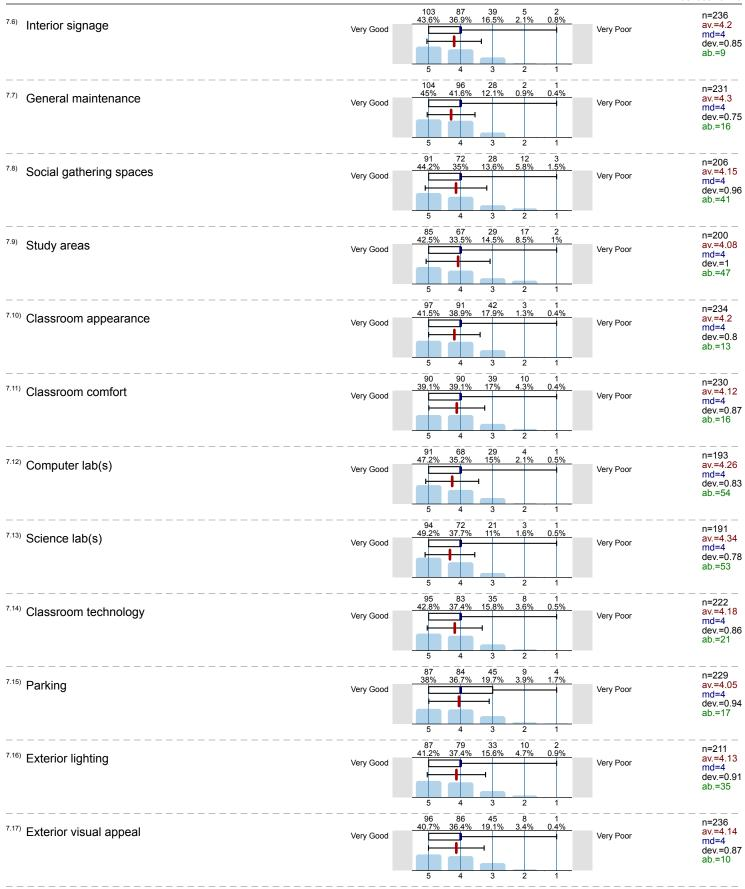




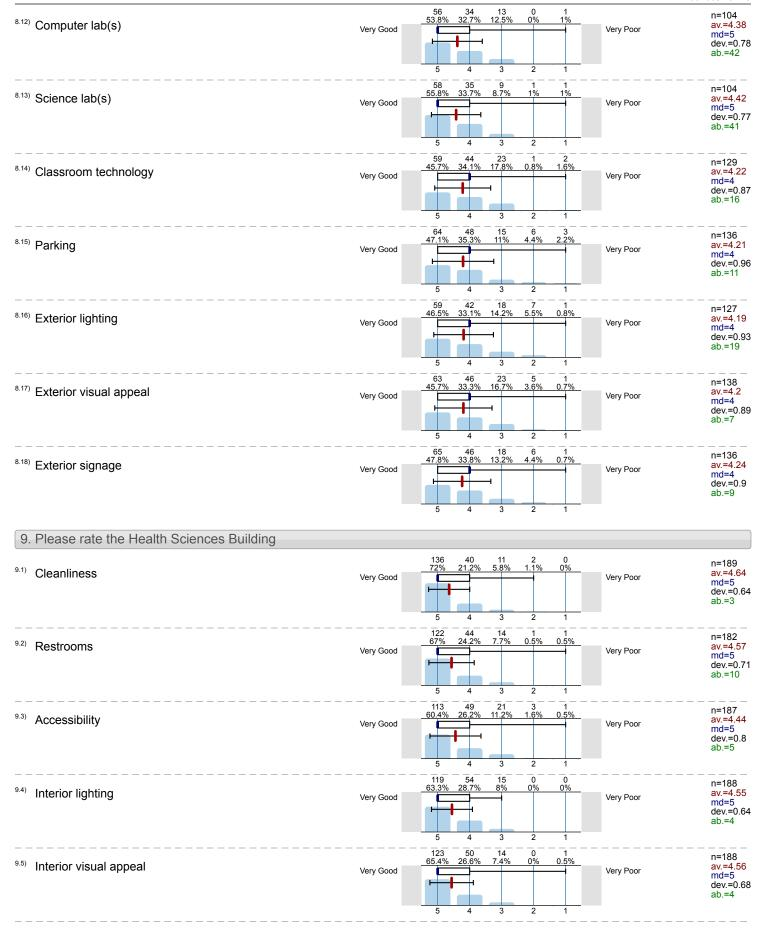


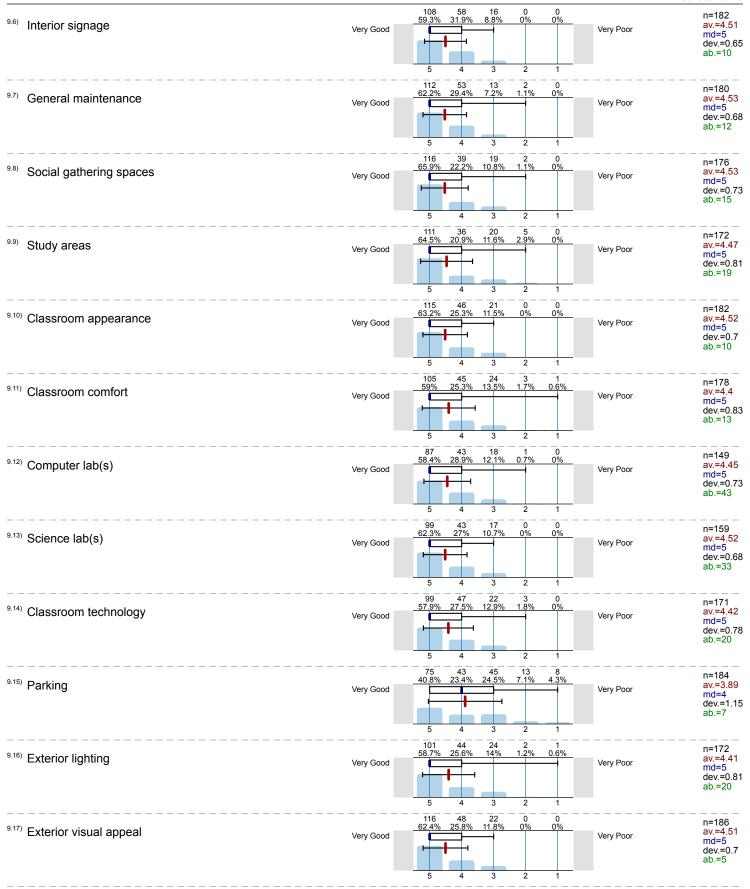


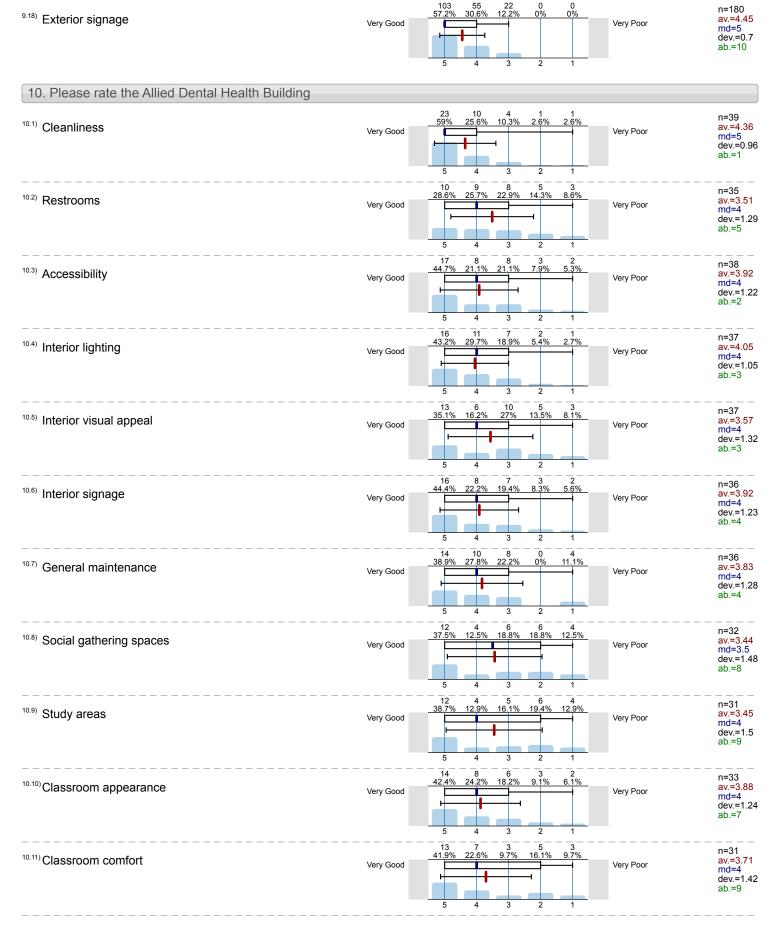


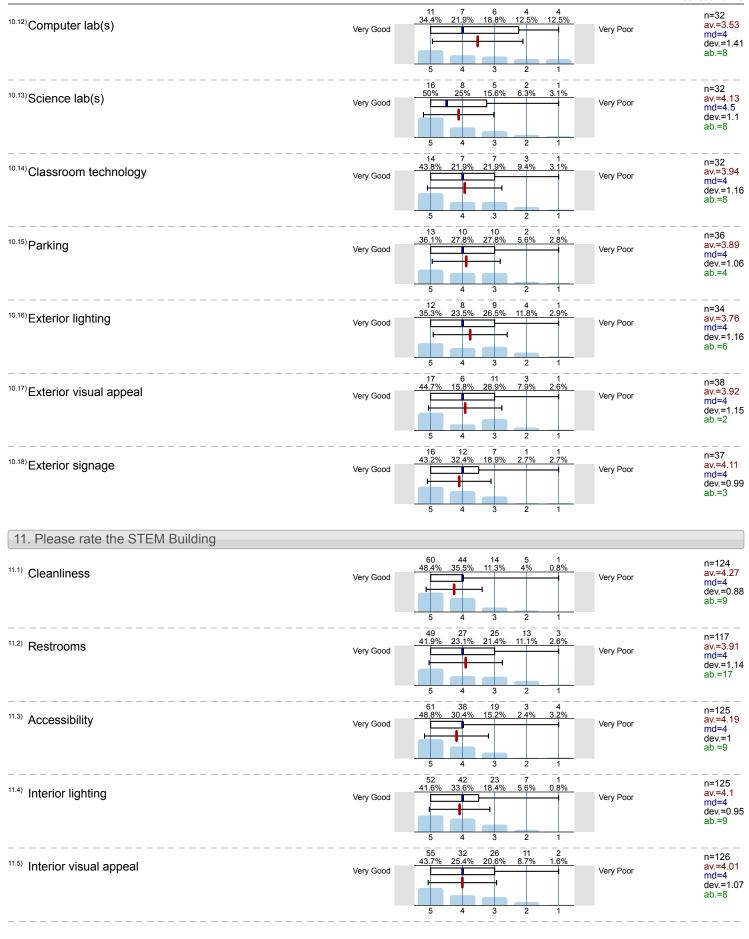


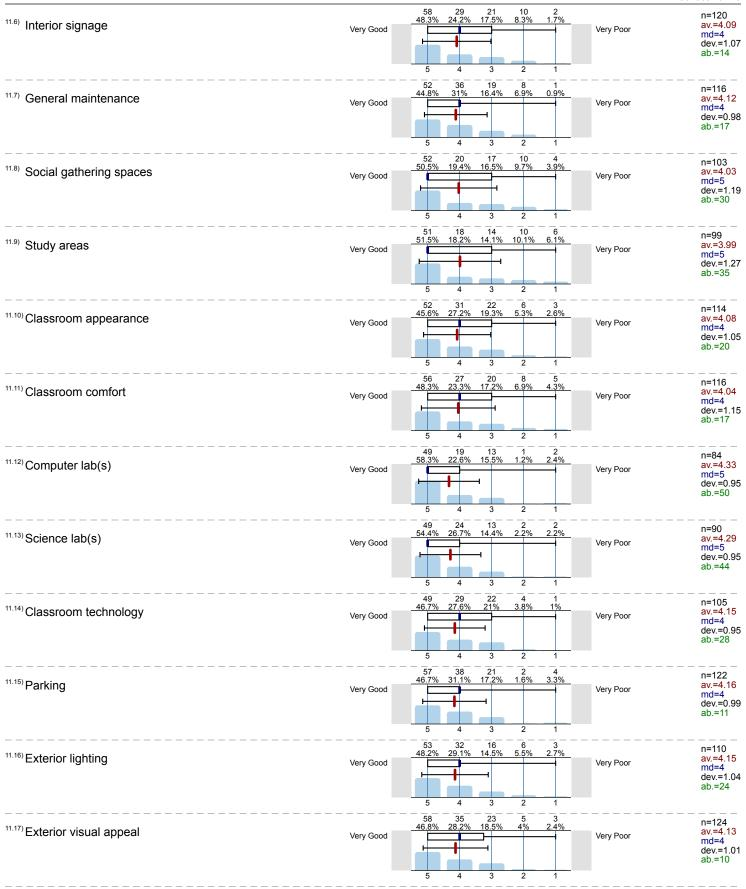




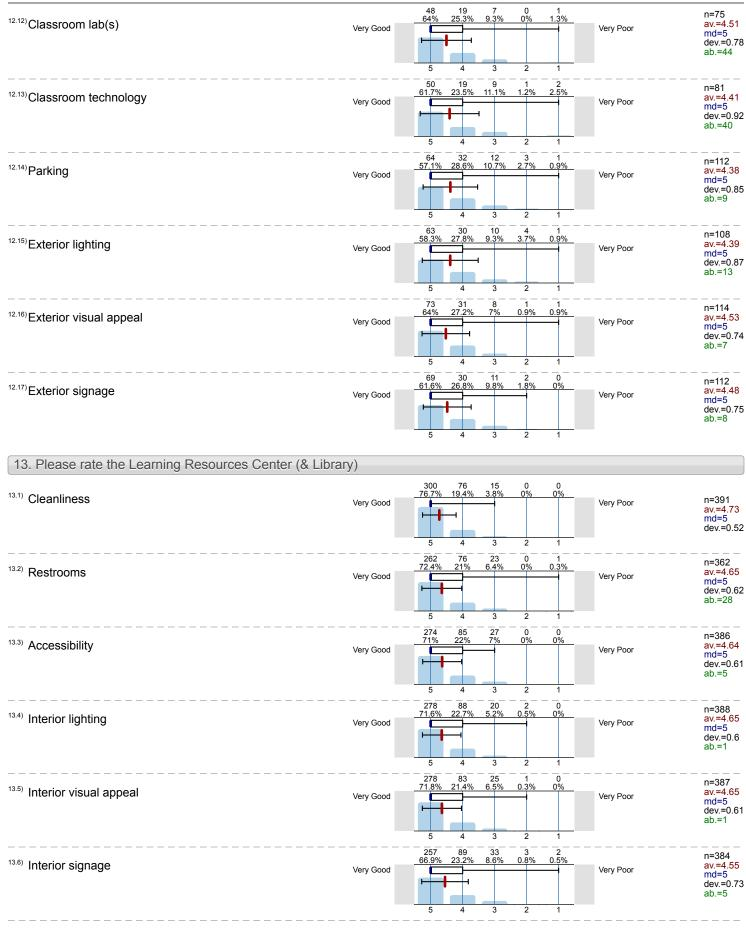


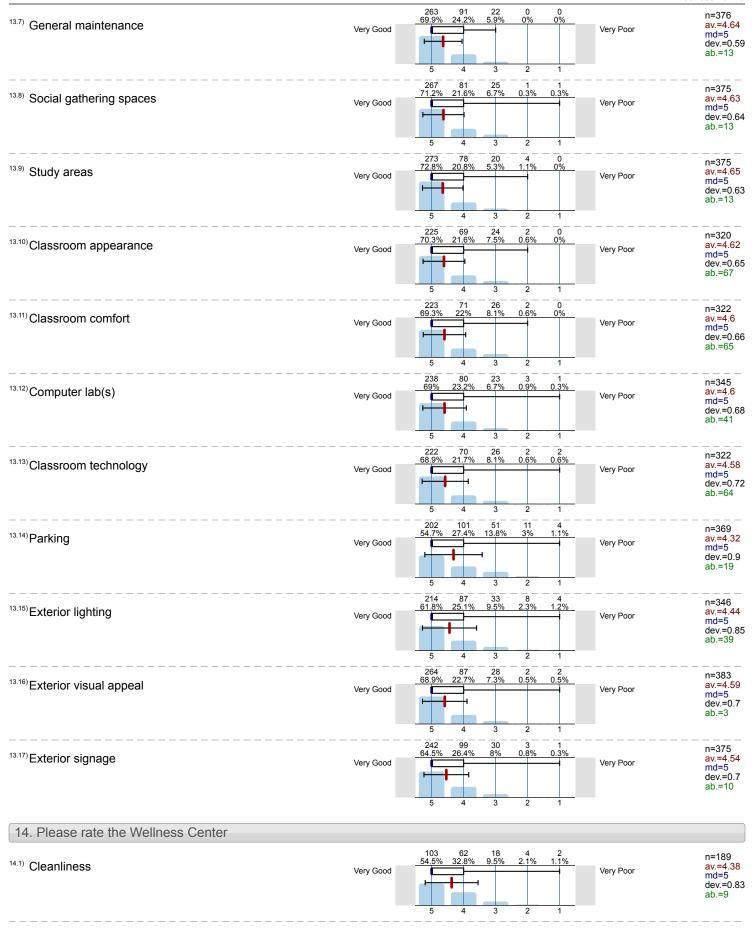


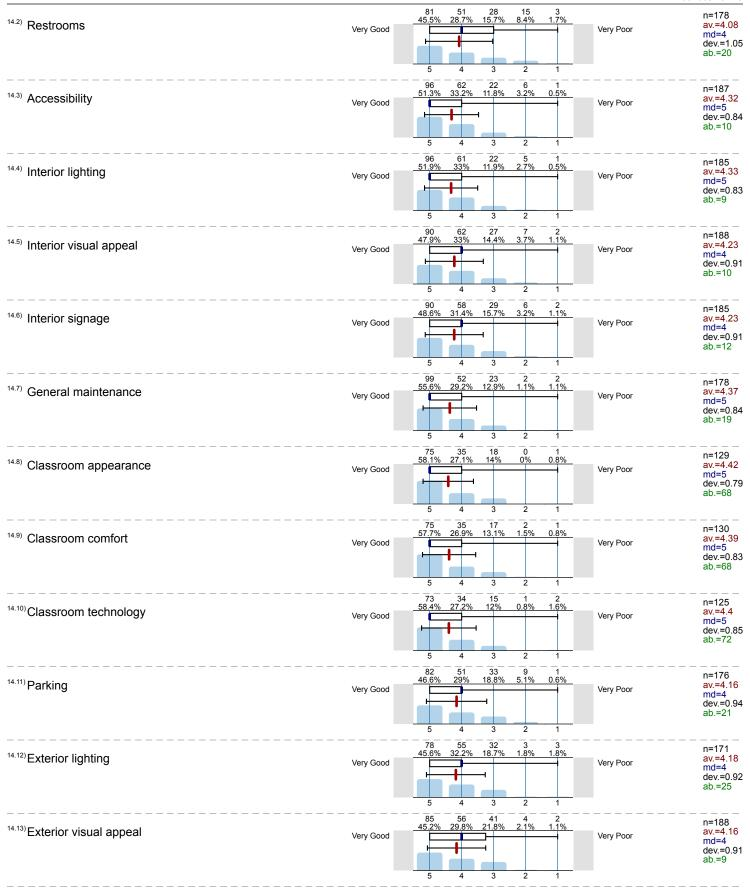


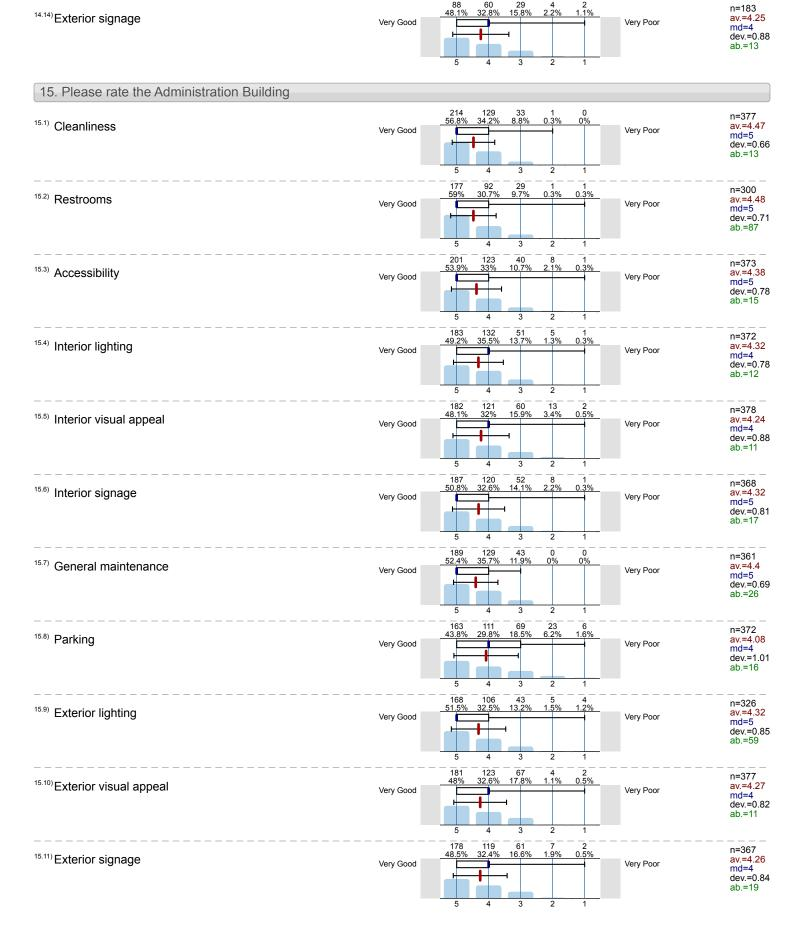


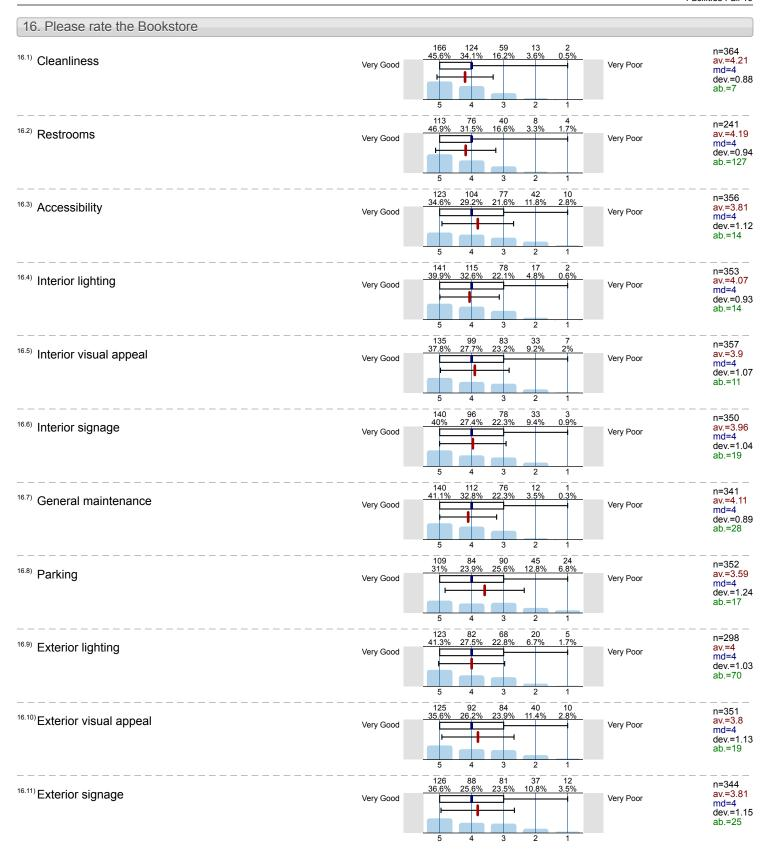




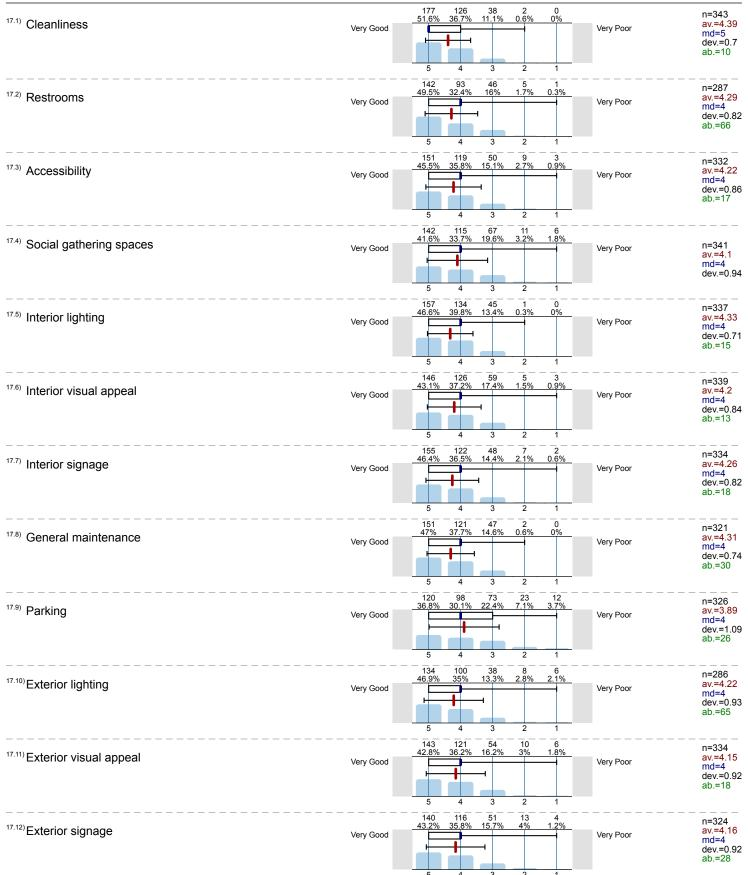








17. Please rate the Student Services Building



Profile

Compilation:

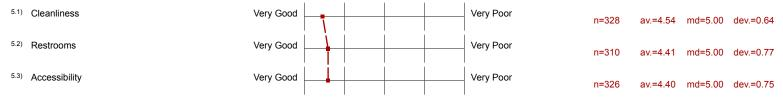
Facilities Fall 19

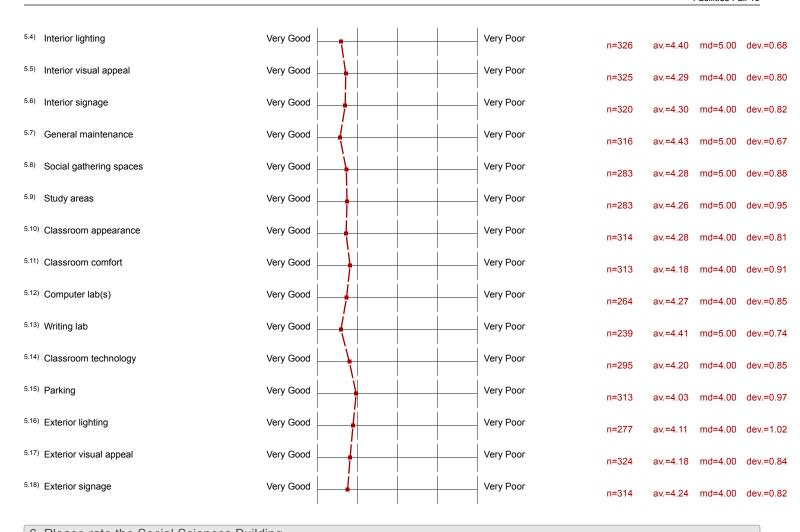
Values used in the profile line: Mean

4. Please rate the Business & Technology Building

Very Poor N=198 N=4.48 N=5.00 N=0.71										
Accessibility Very Good Very Poor N=195 Av=4.45 md=5.00 dev=0.72	4.1)	Cleanliness	Very Good	Ī		Very Poor	n=198	av.=4.49	md=5.00	dev.=0.71
14-9 Interior lighting Very Good Very Poor N=195 av=4.16 md=5.00 dev=0.78	4.2)	Restrooms	Very Good			Very Poor	n=190	av.=4.45	md=5.00	dev.=0.72
4.6) Interior visual appeal Very Good Very Poor N=197 Av=4.15 Mod=4.00 dev=0.91 Av=4.17 Mod=4.00 dev=0.84 Av=4.77 General maintenance Very Good Very Poor N=198 Av=4.17 Mod=4.00 dev=0.84 Av=4.77 Av=4.02 Mod=4.00 dev=0.84 Av=4.77 Av=4.02 Mod=4.00 dev=1.11 Av=4.06 Av=4.00 Av	4.3)	Accessibility	Very Good	1		Very Poor	n=195	av.=4.41	md=5.00	dev.=0.78
A-6 Interior signage Very Good Very Poor N=195 av=4.17 md=4.00 dev=0.84	4.4)	Interior lighting	Very Good	1		Very Poor	n=197	av.=4.36	md=4.00	dev.=0.73
47) General maintenance Very Good Very Poor N=196 av=4.37 md=4.50 dev=0.73 48) Social gathering spaces Very Good Very Poor N=182 av=4.02 md=4.00 dev=1.06 4.10) Classroom appearance Very Good Very Poor N=187 av=4.06 md=4.00 dev=1.06 4.11) Classroom comfort Very Good Very Poor N=188 av=4.17 md=4.00 dev=0.89 4.11) Classroom comfort Very Poor N=184 av=4.17 md=4.00 dev=0.91 4.12) Computer lab(s) Very Good Very Poor N=170 av=4.37 md=5.00 dev=0.78 4.13) Classroom technology Very Good Very Poor N=170 av=4.27 md=4.00 dev=0.82 4.14) Parking Very Good Very Poor N=182 av=4.14 md=4.00 dev=0.90 4.15) Exterior lighting Very Good Very Poor N=185 av=4.14 md=4.00 dev=0.90 Very Poor N=186 av=4.15 md=4.00 dev=0.90 Very Poor N=187 av=3.94 md=4.00 dev=0.90 Very Poor N=188 av=4.15 md=4.00 dev=0.90 Very Poor N=188 av=4.16 md=4.00 dev=0.90 Very Poor N=188 av=4.17 md=4.00 dev=0.95 Very Poor N=188 av=4.16 md=4.00 dev=0.95	4.5)	Interior visual appeal	Very Good	1		Very Poor	n=197	av.=4.15	md=4.00	dev.=0.91
14.8) Social gathering spaces Very Good Very Poor N=182 av.=4.02 md=4.00 dev.=1.11 Very Poor N=177 av.=4.06 md=4.00 dev.=1.06 Very Poor N=187 av.=4.21 md=4.00 dev.=0.89 Very Poor N=184 av.=4.17 md=4.00 dev.=0.91 Very Poor N=185 av.=4.21 md=4.00 dev.=0.89 Very Poor N=186 av.=4.17 md=4.00 dev.=0.89 Very Poor N=187 av.=4.21 md=4.00 dev.=0.89 Very Poor N=180 av.=4.21 md=4.00 dev.=0.90 Very Poor N=180 av.=4.21 md=4.00 dev.=0.80 Very Poor N=180 av.=4.21 md=4.00 dev.=0.80 Very Poor N=180 av.=4.21 md=4.00 dev.=0.80 Very Poor N=180 av.=4.27 md=4.00 dev.=0.90 Very Poor N=181 av.=4.21 md=4.00 dev.=0.80 Very Poor N=180 av.=4.27 md=4.00 dev.=0.80 Very Poor N=180 av.=4.05 md=4.00 dev.=0.95 Very Poor N=181 av.=4.14 md=4.00 dev.=0.95 Very Poor N=181 av.=4.15 md=4.00 dev.=0.95 Very Poor N=181 av.=4.21 md=4.00 dev.=0.80 Very Poor N=181 av.=4.21 md=4.00 dev.=0.80 Very Poor N=182 av.=4.14 md=4.00 dev.=0.90 Very Poor N=181 av.=4.21 md=4.00 dev.=0.80 Very Poor N=182 av.=4.14 md=4.00 dev.=0.90 Very Poor N=182 av.=4.15 md=4.00 dev.=0.90 Very Poor N=182 av.=4.15 md=4.00 dev.=0.95	4.6)	Interior signage	Very Good	/		Very Poor	n=195	av.=4.17	md=4.00	dev.=0.84
A-9 Study areas Very Good Very Poor N=177 av.=4.06 md=4.00 dev.=1.06	4.7)	General maintenance	Very Good	1		Very Poor	n=196	av.=4.37	md=4.50	dev.=0.73
4.10) Classroom appearance Very Good Very Poor N=187 av.=4.21 md=4.00 dev.=0.89 4.11) Classroom comfort Very Good Very Poor N=184 av.=4.17 md=4.00 dev.=0.91 4.12) Computer lab(s) Very Poor N=170 av.=4.37 md=5.00 dev.=0.78 4.13) Classroom technology Very Good Very Poor N=179 av.=4.27 md=4.00 dev.=0.82 4.14) Parking Very Good Very Poor N=182 av.=4.14 md=4.00 dev.=0.90 4.15) Exterior lighting Very Good Very Poor N=185 av.=4.14 md=4.00 dev.=0.90 Very Poor N=186 av.=4.15 md=4.00 dev.=0.90 Very Poor N=187 av.=4.21 md=4.00 dev.=0.90 Very Poor N=188 av.=4.15 md=4.00 dev.=0.90 Very Poor N=188 av.=4.16 md=4.00 dev.=0.91	4.8)	Social gathering spaces	Very Good	`		Very Poor	n=182	av.=4.02	md=4.00	dev.=1.11
4.11) Classroom comfort Very Good Very Poor N=184 N=4.17 Nd=4.00 Ndev.=0.89 Very Poor N=184 Nu=4.17 Nd=4.00 Ndev.=0.91 Very Poor N=170 N=184 Nu=4.17 Nd=4.00 Ndev.=0.91 Ndev.=0.78 Nd=5.00 Ndev.=0.78 Ndev.=0.78 Very Poor N=179 Ndev.=4.27 Nd=4.00 Ndev.=0.82 Ndev.=0.82 Ndev.=0.82 Ndev.=0.82 Ndev.=0.90 Ndev.=0.95 Ndev.=0.95 Ndev.=0.95 Ndev.=0.95	4.9)	Study areas	Very Good		1	Very Poor	n=177	av.=4.06	md=4.00	dev.=1.06
4.12) Computer lab(s) Very Good Very Poor N=170 Av.=4.37 md=4.00 dev.=0.91 Very Poor N=170 Av.=4.37 md=5.00 dev.=0.78 Very Poor N=179 Av.=4.27 md=4.00 dev.=0.82 Very Good Very Poor N=182 Av.=4.14 md=4.00 dev.=0.90 Very Poor N=185 Av.=4.14 md=4.00 dev.=0.90 Very Poor N=175 Av.=3.94 md=4.00 dev.=1.14 Very Poor N=196 Av.=4.05 md=4.00 dev.=0.95 Very Poor N=196 Av.=4.05 md=4.00 dev.=0.95	4.10)	Classroom appearance	Very Good	+		Very Poor	n=187	av.=4.21	md=4.00	dev.=0.89
4.13) Classroom technology Very Good Very Poor N=179 av.=4.27 md=4.00 dev.=0.82 Very Good Very Poor N=182 av.=4.14 md=4.00 dev.=0.90 Very Poor N=175 av.=3.94 md=4.00 dev.=0.90 Very Poor N=175 av.=3.94 md=4.00 dev.=1.14 Very Poor N=196 av.=4.05 md=4.00 dev.=0.95 Very Poor Very Poor N=196 Av.=4.05 md=4.00 dev.=0.95	4.11)	Classroom comfort	Very Good	1		Very Poor	n=184	av.=4.17	md=4.00	dev.=0.91
4.14) Parking Very Good Very Poor N=182 av.=4.14 md=4.00 dev.=0.90 Very Poor N=175 av.=3.94 md=4.00 dev.=1.14 Very Poor N=175 av.=3.94 md=4.00 dev.=1.14 Very Poor N=196 av.=4.05 md=4.00 dev.=0.95 Very Poor Very Poor Very Poor Very Poor	4.12)	Computer lab(s)	Very Good	1		Very Poor	n=170	av.=4.37	md=5.00	dev.=0.78
4.15) Exterior lighting Very Good Very Poor N=175 av.=3.94 md=4.00 dev.=1.14 Very Poor N=196 av.=4.05 md=4.00 dev.=0.95 Very Poor Very Poor Very Poor Very Poor Very Poor	4.13)	Classroom technology	Very Good	+		Very Poor	n=179	av.=4.27	md=4.00	dev.=0.82
4.16) Exterior visual appeal Very Good Very Poor Very Poor 4.17) Exterior signage Very Good Very Poor	4.14)	Parking	Very Good	ļ	\	Very Poor	n=182	av.=4.14	md=4.00	dev.=0.90
n=196 av.=4.05 md=4.00 dev.=0.95 4.17) Exterior signage Very Good	4.15)	Exterior lighting	Very Good			Very Poor	n=175	av.=3.94	md=4.00	dev.=1.14
4.17) Exterior signage Very Good Very Poor n=189 av.=4.12 md=4.00 dev.=0.93	4.16	Exterior visual appeal	Very Good		1	Very Poor	n=196	av.=4.05	md=4.00	dev.=0.95
	4.17)	Exterior signage	Very Good			Very Poor	n=189	av.=4.12	md=4.00	dev.=0.93

5. Please rate the Humanities Building





6. Please rate the Social Sciences Building

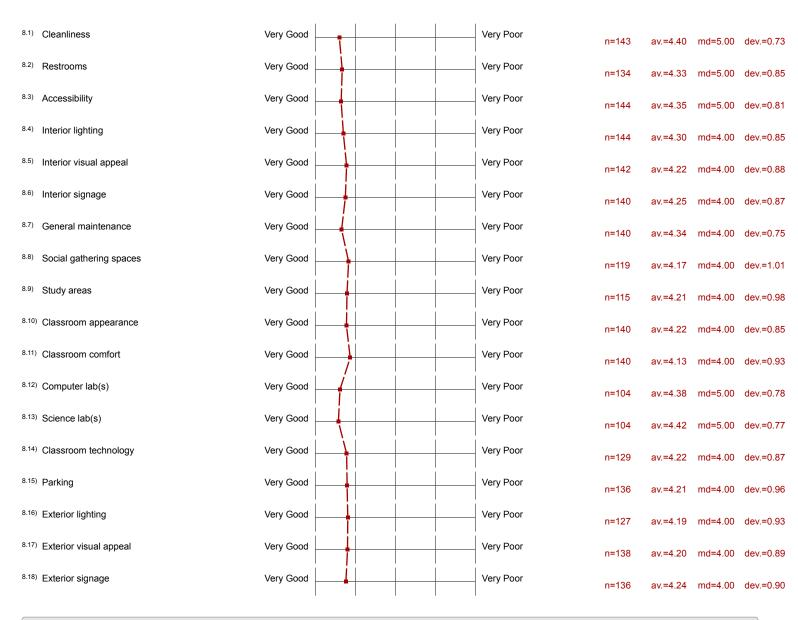
6.1)	Cleanliness	Very Good	 		Very Poor	n=270	av.=4.50	md=5.00	dev.=0.67
6.2)	Restrooms	Very Good	-		Very Poor	n=257	av.=4.34	md=5.00	dev.=0.86
6.3)	Accessibility	Very Good	1		Very Poor	n=263	av.=4.45	md=5.00	dev.=0.67
6.4)	Interior lighting	Very Good			Very Poor	n=267	av.=4.41	md=5.00	dev.=0.67
6.5)	Interior visual appeal	Very Good			Very Poor	n=268	av.=4.31	md=4.00	dev.=0.78
6.6)	Interior signage	Very Good	<u> </u>		Very Poor	n=264	av.=4.29	md=4.00	dev.=0.77
6.7)	General maintenance	Very Good	<u> </u>		Very Poor	n=258	av.=4.39	md=5.00	dev.=0.69
6.8)	Social gathering spaces	Very Good	\		Very Poor	n=228	av.=4.14	md=4.00	dev.=0.92
6.9)	Study areas	Very Good	j		Very Poor	n=226	av.=4.14	md=4.00	dev.=0.96
6.10)	Classroom appearance	Very Good	 		Very Poor	n=255	av.=4.26	md=4.00	dev.=0.78
6.11)	Classroom comfort	Very Good	1		Very Poor	n=256	av.=4.18	md=4.00	dev.=0.87



7. Please rate the Science & Math Building

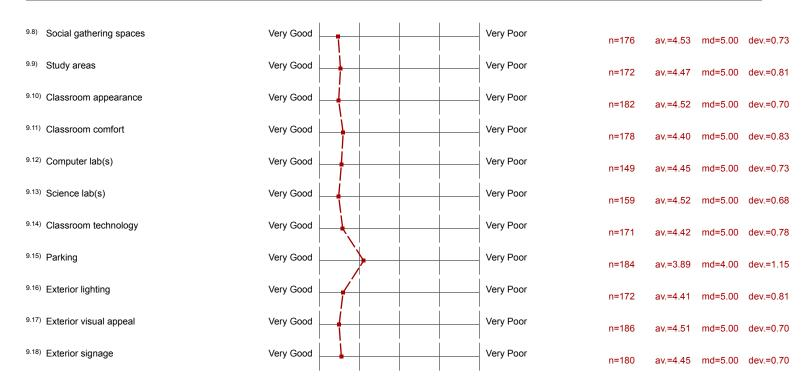
	1		i				
7.1) Cleanliness	Very Good	1	Very Poor	n=241	av.=4.40	md=5.00	dev.=0.72
7.2) Restrooms	Very Good		Very Poor	n=227	av.=4.32	md=4.00	dev.=0.81
^{7.3)} Accessibility	Very Good		Very Poor	n=241	av.=4.32	md=4.00	dev.=0.80
7.4) Interior lighting	Very Good		Very Poor	n=241	av.=4.31	md=4.00	dev.=0.73
7.5) Interior visual appeal	Very Good		Very Poor	n=241	av.=4.16	md=4.00	dev.=0.87
^{7.6)} Interior signage	Very Good	 	Very Poor	n=236	av.=4.20	md=4.00	dev.=0.85
7.7) General maintenance	Very Good		Very Poor	n=231	av.=4.30	md=4.00	dev.=0.75
7.8) Social gathering spaces	Very Good		Very Poor	n=206	av.=4.15	md=4.00	dev.=0.96
^{7.9)} Study areas	Very Good	 	Very Poor	n=200	av.=4.08	md=4.00	dev.=1.00
7.10) Classroom appearance	Very Good		Very Poor	n=234	av.=4.20	md=4.00	dev.=0.80
7.11) Classroom comfort	Very Good)	Very Poor	n=230	av.=4.12	md=4.00	dev.=0.87
7.12) Computer lab(s)	Very Good	 	Very Poor	n=193	av.=4.26	md=4.00	dev.=0.83
7.13) Science lab(s)	Very Good		Very Poor	n=191	av.=4.34	md=4.00	dev.=0.78
7.14) Classroom technology	Very Good	 	Very Poor	n=222	av.=4.18	md=4.00	dev.=0.86
7.15) Parking	Very Good	 	Very Poor	n=229	av.=4.05	md=4.00	dev.=0.94
7.16) Exterior lighting	Very Good	<u> </u>	Very Poor	n=211	av.=4.13	md=4.00	dev.=0.91
7.17) Exterior visual appeal	Very Good	 	Very Poor	n=236	av.=4.14	md=4.00	dev.=0.87
7.18) Exterior signage	Very Good		Very Poor	n=232	av.=4.19	md=4.00	dev.=0.83
	I	1 1 1	I				

8. Please rate the Engineering Technology Building



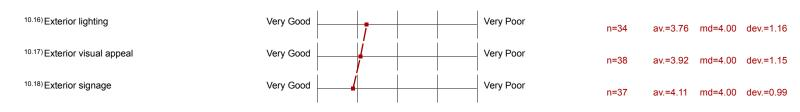
9. Please rate the Health Sciences Building





10. Please rate the Allied Dental Health Building

10.1) Cleanliness	Very Good		Very Poor	n=39	av.=4.36	md=5.00	dev.=0.96
^{10.2)} Restrooms	Very Good	\rightarrow	Very Poor	n=35	av.=3.51	md=4.00	dev.=1.29
10.3) Accessibility	Very Good	- 	Very Poor	n=38	av.=3.92	md=4.00	dev.=1.22
^{10.4)} Interior lighting	Very Good		Very Poor	n=37	av.=4.05	md=4.00	dev.=1.05
^{10.5)} Interior visual appeal	Very Good	 	Very Poor	n=37	av.=3.57	md=4.00	dev.=1.32
^{10.6)} Interior signage	Very Good	 	Very Poor	n=36	av.=3.92	md=4.00	dev.=1.23
^{10.7)} General maintenance	Very Good		Very Poor	n=36	av.=3.83	md=4.00	dev.=1.28
10.8) Social gathering spaces	Very Good	1	Very Poor	n=32	av.=3.44	md=3.50	dev.=1.48
10.9) Study areas	Very Good	 	Very Poor	n=31	av.=3.45	md=4.00	dev.=1.50
^{10.10)} Classroom appearance	Very Good	 	Very Poor	n=33	av.=3.88	md=4.00	dev.=1.24
10.11) Classroom comfort	Very Good		Very Poor	n=31	av.=3.71	md=4.00	dev.=1.42
10.12) Computer lab(s)	Very Good		Very Poor	n=32	av.=3.53	md=4.00	dev.=1.41
10.13) Science lab(s)	Very Good	 	Very Poor	n=32	av.=4.13	md=4.50	dev.=1.10
^{10.14)} Classroom technology	Very Good		Very Poor	n=32	av.=3.94	md=4.00	dev.=1.16
^{10.15)} Parking	Very Good	<u> </u>	Very Poor	n=36	av.=3.89	md=4.00	dev.=1.06

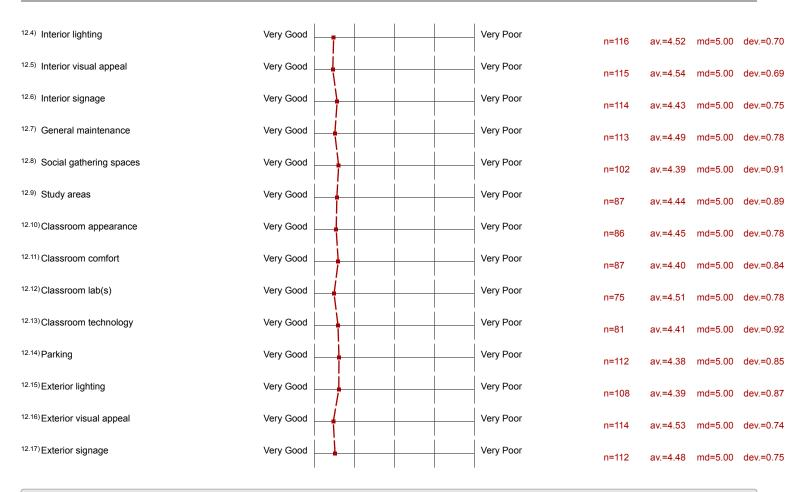


11. Please rate the STEM Building

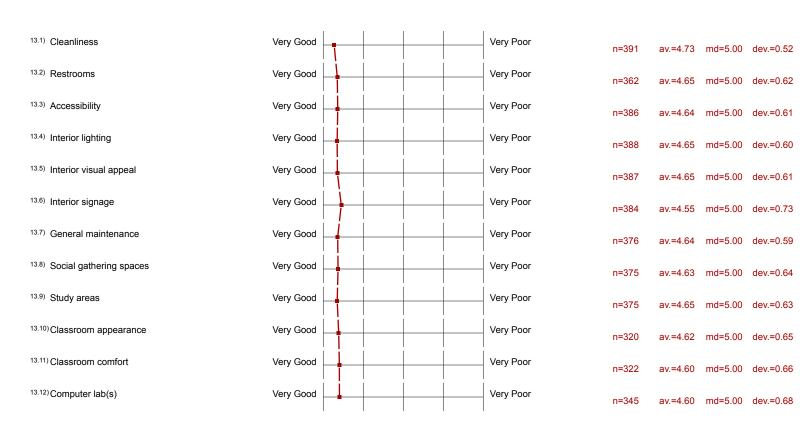
11.1) Cleanliness	Very Good			Very Poor	n=124	av.=4.27	md=4.00	dev.=0.88
11.2) Restrooms	Very Good) +		Very Poor	n=117	av.=3.91	md=4.00	dev.=1.14
11.3) Accessibility	Very Good	-(Very Poor	n=125	av.=4.19	md=4.00	dev.=1.00
11.4) Interior lighting	Very Good	 		Very Poor	n=125	av.=4.10	md=4.00	dev.=0.95
11.5) Interior visual appeal	Very Good	_		Very Poor	n=126	av.=4.01	md=4.00	dev.=1.07
11.6) Interior signage	Very Good	+		Very Poor	n=120	av.=4.09	md=4.00	dev.=1.07
11.7) General maintenance	Very Good	- [Very Poor	n=116	av.=4.12	md=4.00	dev.=0.98
11.8) Social gathering spaces	Very Good			Very Poor	n=103	av.=4.03	md=5.00	dev.=1.19
11.9) Study areas	Very Good	- 		Very Poor	n=99	av.=3.99	md=5.00	dev.=1.27
11.10) Classroom appearance	Very Good	- [Very Poor	n=114	av.=4.08	md=4.00	dev.=1.05
11.11) Classroom comfort	Very Good	_		Very Poor	n=116	av.=4.04	md=4.00	dev.=1.15
11.12) Computer lab(s)	Very Good	(Very Poor	n=84	av.=4.33	md=5.00	dev.=0.95
11.13) Science lab(s)	Very Good	 		Very Poor	n=90	av.=4.29	md=5.00	dev.=0.95
11.14) Classroom technology	Very Good	\rightarrow		Very Poor	n=105	av.=4.15	md=4.00	dev.=0.95
11.15) Parking	Very Good	- 		Very Poor	n=122	av.=4.16	md=4.00	dev.=0.99
11.16) Exterior lighting	Very Good	-		Very Poor	n=110	av.=4.15	md=4.00	dev.=1.04
11.17) Exterior visual appeal	Very Good		<u> </u>	Very Poor	n=124	av.=4.13	md=4.00	dev.=1.01
11.18) Exterior signage	Very Good	4		Very Poor	n=121	av.=4.26	md=5.00	dev.=0.88
	l	ı	I	I				

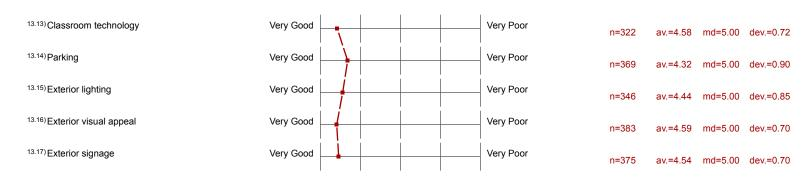
12. Please rate the Hudiburg Communications Center

12.1) Cleanliness	Very Good	Very Poor	n=117	av.=4.54	md=5.00	dev.=0.77
12.2) Restrooms	Very Good	Very Poor	n=108	av.=4.49	md=5.00	dev.=0.73
12.3) Accessibility	Very Good	Very Poor	n=115	av.=4.48	md=5.00	dev.=0.72

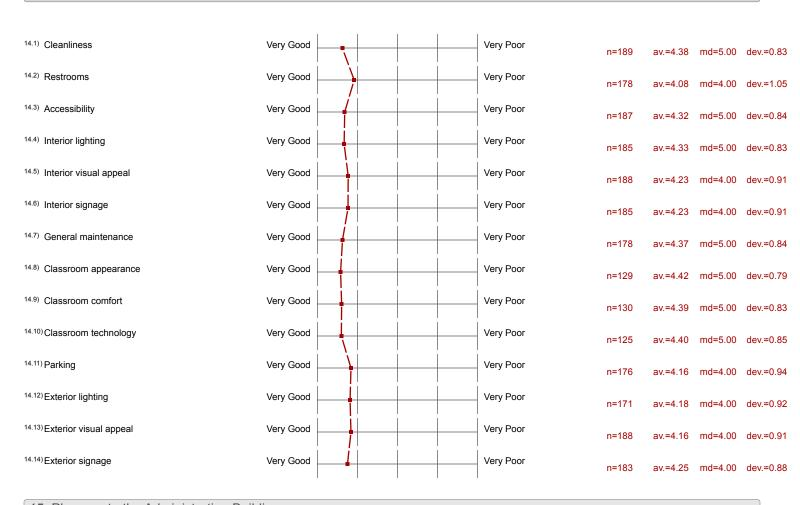


13. Please rate the Learning Resources Center (& Library)



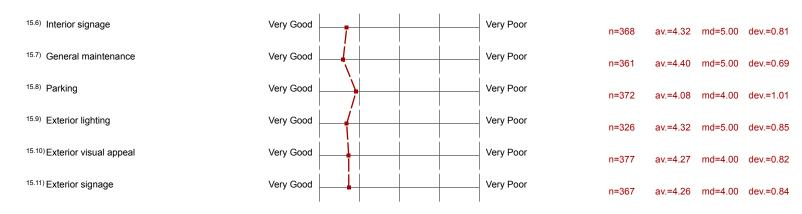


14. Please rate the Wellness Center

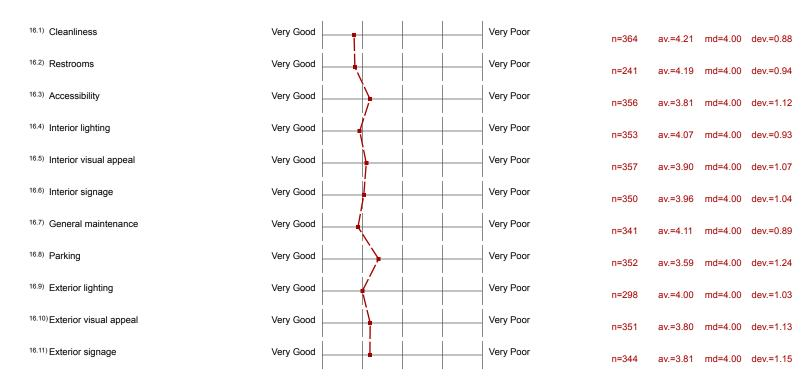


15. Please rate the Administration Building

15.1) Cleanliness	Very Good	Very Poor	n=377	av.=4.47 md=5.00 dev.=0.66
15.2) Restrooms	Very Good	Very Poor	n=300	av.=4.48 md=5.00 dev.=0.71
15.3) Accessibility	Very Good	Very Poor	n=373	av.=4.38 md=5.00 dev.=0.78
15.4) Interior lighting	Very Good	Very Poor	n=372	av.=4.32 md=4.00 dev.=0.78
15.5) Interior visual appeal	Very Good	Very Poor	n=378	av.=4.24 md=4.00 dev.=0.88



16. Please rate the Bookstore



17. Please rate the Student Services Building

17.1) Cleanliness	Very Good	Very Poor	n=343	av.=4.39	md=5.00	dev.=0.70
17.2	²⁾ Restrooms	Very Good	Very Poor	n=287	av.=4.29	md=4.00	dev.=0.82
17.3	Accessibility	Very Good	Very Poor	n=332	av.=4.22	md=4.00	dev.=0.86
17.4	Social gathering spaces	Very Good	Very Poor	n=341	av.=4.10	md=4.00	dev.=0.94
17.5	i) Interior lighting	Very Good	Very Poor	n=337	av.=4.33	md=4.00	dev.=0.71
17.6	i) Interior visual appeal	Very Good	Very Poor	n=339	av.=4.20	md=4.00	dev.=0.84
17.7	nterior signage	Very Good	Very Poor	n=334	av.=4.26	md=4.00	dev.=0.82

