Demographics FA 20

Demographics FA 20 RUS No. of responses = 750 Survey Results Legend Absolute Frequencies of answers Relative Frequencies of answers Std. Dev. Mean Median Quantile 25 0% 50 0% 25 n=No. of responses av.=Mean md=Median dev.=Std. Dev. ab.=Abstention 509 Question text Left pole Right pole 5 4 3 2 1 Scale Histogram 2. About You ^{2.1)} Sex n=739 Male 181 Female 558 ^{2.2)} What is your age group? n=739 19 or younger 268 20-24 130 25-29 79 30-34 59 35-39 61 40 or older 142 ^{2.3)} Race/Ethnicity (*select all that apply*) n=750 American Indian or Alaska Native 94 Asian () 21 White 547 Black or African American 124 Hispanic/Latino or Spanish Origin 71 Native Hawaiian or Other Pacific Islander 8 ^{2.4)} Which do you have? n=743 GED 73 High School Diploma 608 Neither 62

2.5)	What type of high school did you graduate from or last attend?				
	Public High School			621	n=743
	Private High School	0		26	
	Online High School	0		19	
	Charter School	$\hat{0}$		26	
	Home School	$\overline{0}$		29	
	None	0		22	
 2.6)	How many miles is your current residence from Rose State College?				
	0 - 5			177	n=733
	6 - 15			222	
	16 - 30			214	
	31 - 45]	69	
	46 - 60	0		16	
	61+	•		35	
2.7)					
	What are your housing arrangements? On-campus	\cap		37	n=740
	Off campus with parent/guardian	0		302	
	Off campus with parent/guardian Off campus without parent/guardian			401	
	On campus without parentiguardian			401	
2.8)	What is the highest grade level achieved by any parent or guardian?				
	Middle School	0		19	n=735
	High School/GED			281	
	College			405	
	Unknown	0		30	
 2.9)	Future goals (income, employment) 5		622 91 27 0 4 83.6% 12.2% 3.6% 0% 0.5%	1	n=744 av.=4.78
			5 4 3 2 1		md=5 dev.=0.55
2.10)	Family expectations 5		267 115 156 87 116 36% 15.5% 21.1% 11.7% 15.7%	1	n=741 av.=3.45
			5 4 3 2 1		md=4 dev.=1.46
2.11)	Personal growth and enrichment 5		500 154 54 15 12 68% 21% 7.3% 2% 1.6%	1	n=735 av.=4.52
			5 4 3 2 1		md=5 dev.=0.85
2.12)	To socialize and network		138 143 181 115 159 18.8% 19.4% 24.6% 15.6% 21.6%	1	n=736
	3				av.=2.98 md=3 dev.=1.4
			5 4 3 2 1		

^{2.13)} Lower tuition costs	5	5 4 3 2 1 113 65 12 23 113% 15.2% 8.8% 1.6% 3.1%	n=741 av.=4.5 md=5 dev.=0.95
^{2.14)} Location - Close to home	5	352 128 135 58 68 47.5% 17.3% 18.2% 7.8% 9.2% 5 4 3 2 1	n=741 av.=3.86 md=4 dev.=1.33
^{2.15)} Location - Close to work	5	177 79 162 77 240 24.1% 10.7% 22% 10.5% 32.7%	n=735 av.=2.83 md=3 dev.=1.57
^{2.16)} Class scheduling and/or availability	5	5 4 3 2 1 408 179 99 29 24 55.2% 24.2% 13.4% 3.9% 3.2% 1	n=739 av.=4.24 md=5 dev.=1.04
^{2.17)} Quality of faculty and instruction	5	5 4 3 2 1 $334 184 148 36 36$ $45.3% 24.9% 20.1% 4.9% 4.9%$ 1	n=738 av.=4.01 md=4 dev.=1.14
^{2.18)} Quality of academic programs	5	5 4 3 2 1 367 201 114 26 30 49.7% 27.2% 15.4% 3.5% 4.1%	n=738 av.=4.15 md=4 dev.=1.07
^{2.19)} Quality of facilities (buildings, classrooms, etc.)	5	5 4 3 2 1 224 187 199 59 65 30.5% 25.5% 27.1% 8% 8.9% 1	n=734 av.=3.61 md=4 dev.=1.24
^{2.20)} Quality of services (tutoring, student success, etc.)	5	5 4 3 2 1 275 192 167 51 53 37.3% 26% 22.6% 6.9% 7.2% 1	n=738 av.=3.79 md=4 dev.=1.22
^{2.21)} Advice or recommendation from others	5	5 4 3 2 1 236 171 185 49 93 32.2% 23.3% 25.2% 6.7% 12.7% 1	n=734 av.=3.56 md=4 dev.=1.34
^{2.22)} Scholarship award	5	5 4 3 2 1 271 88 138 46 194 36.8% 11.9% 18.7% 6.2% 26.3%	n=737 av.=3.27 md=3 dev.=1.62
^{2.23)} Student housing	5	5 4 3 2 1 $75 33 97 57 474$ $10.2% 4.5% 13.2% 7.7% 64.4%$ $5 4 3 2 1$	n=736 av.=1.88 md=1 dev.=1.36
^{2.24)} Information from advertising and marketing	5	5 4 3 2 1 $79 75 161 81 341$ $10.7% 10.2% 21.8% 11% 46.3%$ $5 4 3 2 1$	n=737 av.=2.28 md=2 dev.=1.41

3. About Your College Experience	
^{3.1)} Total college credit hours completed	
0 (first semester student)	217 n=743
1-15	128
16-30	106
31-45	82
46-60	76
61 or more	134
³²⁾ When do you expect to graduate from Rose State College?	
This semester	47 n=742
Next semester	118
1 - 2 years	301
2 - 3 years	169
more than 3 years	36
Non-degree seeking	71
^{3.3)} Which Academic Division is associated with your major?	
Business & Information Technology	162 n=744
Engineering & Science	50
Humanities	77
Social Sciences	115
Health Sciences	262
Unknown/Undecided	78
³⁴⁾ How many colleges other than Rose State College have you attended?	
0	400 n=727
1	191
2 or more	136
^{3.5)} What is your current GPA?	
no GPA, this is my first semester	191 n=743
Less than 2.40	54
2.40 - 2.79	69
2.80 - 3.19	95
3.20 - 3.59	143
3.60 and above	191
	, -

^{3.6)} How many hours do you typ	pically study outside of class per v	veek?				
		0 - 5			221	n=742
		6 - 10			280	
		11 - 15			121	
		16 - 20 🤇)		64	
	mo	re than 20 🦳)		56	
^{3.7)} What is the highest college of	credential you expect to achieve?	?				
		None)		53	n=744
	Cr	ertification ()			22	
	A	Associates			180	
		Bachelors			298	
	Graduate (M	Masters +)			191	
4. Tell us about the courses	you prefer					
^{4.1)} Time of the day		5	498 133 56 67.3% 18% 7.6%	12 41 1.6% 5.5%	1	n=740 av.=4.4 md=5 dev.=1.07
^{4.2)} The professor teaching the o	class	5	312 177 146 42% 23.9% 19.7% 5 4 3	2 68 5.3% 9.2%	1	n=742 av.=3.84 md=4 dev.=1.28
^{4.3)} Day of the week		5	367 49.8% 20.9% 14.7% 5 4 3	38 70 5.2% 9.5%	1	n=737 av.=3.96 md=4 dev.=1.31
^{4.4)} Recommendation that the cl	lass is easier than others	5	183 129 202 24.8% 17.5% 27.4%	69 154 9.4% 20.9%	1	n=737 av.=3.16 md=3 dev.=1.44
 ^{4.5)} Recommendation that the cl than others 	lass is more challenging	5	114 119 228 15.5% 16.2% 31%	99 175 13.5% 23.8%	1	n=735 av.=2.86 md=3 dev.=1.36
^{4.6)} Fits with future goals		5	590 102 30 79.8% 13.8% 4.1% 5 4 3	5 12 0.7% 1.6% 2 1	1	n=739 av.=4.7 md=5 dev.=0.73
^{4.7)} Personal interest		5	406 163 97 55.1% 22.1% 13.2% 5 4 3	32 39 4.3% 5.3% 2 1	1	n=737 av.=4.17 md=5 dev.=1.14

			Demographics I A 20
^{4.8)} 16-Week format	5	$\begin{array}{c ccccccccccccccccccccccccccccccccccc$	n=737 av.=4.34 md=5 dev.=1.07
^{4.9)} 8-week format	5	$ \begin{array}{c ccccccccccccccccccccccccccccccccccc$	n=734 av.=3.5 md=4 dev.=1.25
^{4.10)} 4-week format	5	$\begin{array}{c ccccccccccccccccccccccccccccccccccc$	n=726 av.=2.42 md=2 dev.=1.36
^{4.11)} 2-week format (interim courses)	5	85 46 148 115 329 11.8% 6.4% 20.5% 15.9% 45.5%	n=723 av.=2.23 md=2 dev.=1.39
^{4.12)} Traditional on-campus courses	5	268 147 156 53 113 36.4% 19.9% 21.2% 7.2% 15.3%	n=737 av.=3.55 md=4 dev.=1.43
^{4.13)} Fully online courses	5	5 4 3 2 1 $293 143 130 56 111$ $40% 19.5% 17.7% 7.6% 15.1%$ $5 4 3 2 1$	n=733 av.=3.62 md=4 dev.=1.45
 ^{4.14)} Courses that are hybrid (a mixture of online and on- campus requirements) 	5	5 4 3 2 1 $206 162 182 65 115$ $28.2% 22.2% 24.9% 8.9% 15.8%$ $5 4 3 2 1$	n=730 av.=3.38 md=4 dev.=1.39
^{4.15)} Flex Courses (students choose to attend in person or online/remotely)	5	$\begin{array}{cccccccccccccccccccccccccccccccccccc$	n=735 av.=4.09 md=5 dev.=1.21
^{4.16)} Courses taught in early morning before 9:00 am	5	$\begin{array}{c ccccccccccccccccccccccccccccccccccc$	n=733 av.=2.39 md=2 dev.=1.43
^{4.17)} Courses taught later in the morning between 9 am and noon	5	$\begin{array}{c ccccccccccccccccccccccccccccccccccc$	n=730 av.=3.55 md=4 dev.=1.53
 ^{4.18)} Courses taught in the afternoon between noon and 5:00 pm 	5	$ \begin{array}{cccccccccccccccccccccccccccccccccccc$	n=732 av.=3.01 md=3 dev.=1.5
^{4.19)} Courses taught in the evening 5:00 pm to 8:00 pm	5	$ \begin{array}{c ccccccccccccccccccccccccccccccccccc$	n=733 av.=2.77 md=3 dev.=1.6

^{4.20)} Courses taught at night after 8:00 pm	5	52 107 70 393 1% 14.6% 9.6% 53.8%	1	n=731 av.=2.2 md=1 dev.=1.51
^{4.21)} Courses taught on Monday/Wednesday	5 5	4 3 2 1 54 185 25 80 1% 25.2% 3.4% 10.9%	1	n=734 av.=3.75 md=4 dev.=1.31
^{4.22)} Courses taught on Tuesday/Thursday	299 1 40.8% 22 5 5	65 179 23 66 5% 24.5% 3.1% 9% 4 3 2 1	1	n=732 av.=3.83 md=4 dev.=1.25
^{4.23)} Courses taught on Friday and/or Saturday	5	135 87 384 9% 18.4% 11.9% 52.4% 1 3 2 1	1	n=733 av.=2.12 md=1 dev.=1.4
5. About Your College Resources				
^{5.1)} How many hours do you typically work per week for pay?				
	0 - 10		243	n=741
	11 - 20		79	
	21 30		111	

	21 - 30		111
	31 - 40		175
	more than 40		133
5.2)	Which best describes your household earned income?		
	\$0 - \$24,999		273 n=733
	\$25,000 - \$49,999		181
	\$50,000 - \$74,999		125
	\$75,000 +		154
5.3)	Which devices do you have as resources (check all that apply):		
	Desktop computer		262 n=750
	Laptop computer		678
	Smartphone	;	677
	Tablet (iPad, Kindle, etc.)		272
5.4)	What type of internet access do you have at home (check all that app	ply)?	
	High-speed cable internet service	,	519 n=750
	Other high speed internet service		156
	Satellite internet service	· 🗌	60
	Hotspot	t	158
	None		8

6. Regarding paying for college, what percentage (%) come	s from the following?	
^{6.1)} Self-Financed	0% <u>39.5% 13.7% 92.% 5% 2% 5.9% 1.7% 1.1% 17% 1.8% 18.7%</u> 11 10 9 8 7 6 5 4 3 2 1	n=707 av.=7.83 md=10 dev.=3.86
^{6.2)} Paid by parent or guardian	0% 11 10 9 8 7 6 5 4 3 2 1 100%	n=681 av.=9.53 md=11 dev.=2.98
^{6.3)} Student loans	438 26 25 24 15 48 7 9 14 14 60 644% 3.8% 3.7% 3.5% 2.2% 7.1% 1% 1.3% 2.1% 2.1% 8.8% 11 10 9 8 7 6 5 4 3 2 1	n=680 av.=8.95 md=11 dev.=3.36
^{6.4)} Grants	0% 11 10 9 8 7 6 5 4 3 2 1 366 29 26 22 15 57 12 16 22 29 96 32% 42% 38% 32% 22% 83% 1.7% 2.3% 32% 42% 13.9% 100%	n=690 av.=8 md=11 dev.=3.87
^{6.5)} Scholarships	0% 11 10 9 8 7 6 5 4 3 2 1 423 31 14 17 17 30 10 19 26 37 60 3.8% 54% 8.8% 100%	n=684 av.=8.57 md=11 dev.=3.67
^{6.6)} GI Bill	0% 11 10 9 8 7 6 5 4 3 2 1 599 9 4 1 1 1 1 7 0 3 7 7 3 34 0% 1 1 1 1 1 1 1 1 1 1 1 1 1 1 1 1 1 1 1	n=672 av.=10.2 md=11 dev.=2.55
7. Regarding books for your classes, what percentage (%)	do you?	
^{7.1)} Buy a printed hard copy textbook	0% 11 10 9 8 7 6 5 4 3 2 1 203 72 46 43 29 105 25 30 31 22 109 28.4% 10.1% 64% 6% 4.1% 14.7% 3.5% 4.2% 4.3% 3.1% 15.2% 100%	n=715 av.=7.04 md=8 dev.=3.66
^{7.2)} Buy a digital copy (Publisher site)	0% 169 66 72 40 47 110 10 22 28 25 113 24.1% 9.4% 10.3% 5.7% 6.7% 15.7% 1.4% 3.1% 4% 3.6% 16.1% 100% 11 10 9 8 7 6 5 4 3 2 1	n=702 av.=6.92 md=7 dev.=3.61
^{7.3)} Rent a textbook	0% 11 10 9 8 7 6 5 4 3 2 1 100%	n=681 av.=8.52 md=10 dev.=3.37
^{7.4)} Use the copy of the textbook on file in the Library	561 22 20 7 4 12 2 3 2 1 25 85.1% 3.3% 3% 1.1% 0.6% 1.8% 0.3% 0.5% 0.3% 0.2% 3.8%	n=659 av.=10.29 md=11
		dev.=2.18

7.6)	Make due without a book	0% 	542 31 21 12 4 22 6 2 4 3 19 81.4% 4.7% 3.2% 1.8% 0.6% 3.3% 0.9% 0.3% 0.6% 0.5% 2.9% 11 10 9 8 7 6 5 4 3 2 1	100%	n=666 av.=10.2 md=11 dev.=2.17
7.7)	Have a class that doesn't require purchasing a textbook	^{0%} ⊢	330 79 52 27 20 53 11 11 9 4 84 48.5% 11.6% 7.6% 4% 2.9% 7.8% 1.6% 1.6% 1.3% 0.6% 12.4% 11 10 9 8 7 6 5 4 3 2 1	100%	n=680 av.=8.5 md=10 dev.=3.47
8.	What are your perceptions?				
8.1)	My high school academic studies adequately prepared me for college-level math and science.	Strongly Agree	$ \begin{array}{cccccccccccccccccccccccccccccccccccc$	Strongly Disagree	n=739 av.=3.12 md=3 dev.=1.24
8.2)	My high school academic studies adequately prepared me for college-level English and writing.	Strongly Agree	$\begin{array}{c ccccccccccccccccccccccccccccccccccc$	Strongly Disagree	n=738 av.=3.42 md=4 dev.=1.26
8.3)	My ethical behavior will increase my chance of success.	Strongly Agree	$\begin{array}{c ccccccccccccccccccccccccccccccccccc$	Strongly Disagree	n=736 av:=4.31 md=5 dev:=0.9
8.4)	I understand the meaning of plagiarism.	Strongly Agree	$\begin{array}{c ccccccccccccccccccccccccccccccccccc$	Strongly Disagree	n=738 av.=4.78 md=5 dev.=0.57
8.5)	I believe plagiarism should result in a failing grade on an assignment.	Strongly Agree	$\begin{array}{c ccccccccccccccccccccccccccccccccccc$	Strongly Disagree	n=736 av.=4.26 md=5 dev.=0.96
8.6)	I benefit from studying with other students.	Strongly Agree	131 163 288 96 59 17.8% 22.1% 39.1% 13% 8% 5 4 3 2 1	Strongly Disagree	n=737 av.=3.29 md=3 dev.=1.14
8.7)	I feel as if my classmates assist my learning.	Strongly Agree	98 166 307 104 61 13.3% 22.6% 41.7% 14.1% 8.3% 5 4 3 2 1	Strongly Disagree	n=736 av.=3.18 md=3 dev.=1.09
8.8)	I feel as if my classes are a learning community.	Strongly Agree	$ \begin{array}{cccccccccccccccccccccccccccccccccccc$	Strongly Disagree	n=733 av.=3.6 md=4 dev.=1.03
— — 8.9)	I feel comfortable asking my professors for help.	Strongly Agree	$\begin{array}{c ccccccccccccccccccccccccccccccccccc$	Strongly Disagree	n=734 av.=3.91 md=4 dev.=1.05
— — 8.10)	I seek help from faculty during class when I do not understand something.	Strongly Agree	207 243 169 81 34 28.2% 33.1% 23% 11% 4.6% 5 4 3 2 1	Strongly Disagree	n=734 av.=3.69 md=4 dev.=1.13

		Demographics 17720
Strongly Agree	202 251 160 85 33 27.6% 34.3% 21.9% 11.6% 4.5%	Strongly Disagree n=731 av=3.69 md=4 dev.=1.13
Strongly Agree	$\begin{array}{c ccccccccccccccccccccccccccccccccccc$	Strongly Disagree n=733 av.=4.51 md=5 dev.=0.7
Strongly Agree	478 190 55 6 7 64.9% 25.8% 7.5% 0.8% 1% 5 4 3 2 1	Strongly Disagree n=736 av.=4.53 md=5 dev.=0.75
Strongly Agree	$\begin{array}{c ccccccccccccccccccccccccccccccccccc$	Strongly Disagree n=733 av.=4.19 md=4 dev.=0.92
Strongly Agree	299 232 152 37 12 40.8% 31.7% 20.8% 5.1% 1.6%	Strongly Disagree n=732 av=4.05 md=4 dev.=0.98
Strongly Agree	314 288 110 13 7 42.9% 39.3% 15% 1.8% 1%	Strongly Disagree n=732 av=4.21 md=4 dev.=0.83
Strongly Agree	223 157 333 9 7 30.6% 21.5% 45.7% 1.2% 1%	Strongly Disagree n=729 av=3.8 md=4 dev.=0.92
Strongly Agree	391 221 91 21 9 53.3% 30.2% 12.4% 2.9% 1.2%	Strongly Disagree n=733 av.=4.32 md=5 dev.=0.85
Strongly Agree	280 272 132 41 8 38.2% 37.1% 18% 5.6% 1.1%	Strongly Disagree n=733 av.=4.06 md=4 dev.=0.94
Strongly Agree	$\begin{array}{c ccccccccccccccccccccccccccccccccccc$	Strongly Disagree n=729 av.=4.19 md=4 dev.=0.85
Strongly Agree	$\begin{array}{c ccccccccccccccccccccccccccccccccccc$	Strongly Disagree n=728 av.=4.37 md=5 dev.=0.8
Strongly Agree	371 229 109 18 3 50.8% 31.4% 14.9% 2.5% 0.4%	Strongly Disagree n=730 av.=4.3 md=5
	Strongly Agree Strongly Agree Strongly Agree Strongly Agree Strongly Agree Strongly Agree Strongly Agree Strongly Agree Strongly Agree	Strongly Agree 27.6% 34.3% 21.9% 11.8% 4.5% 5 4 3 2 1 61.9% 28.8% 8.2% 1% 0.3% 5 4 3 2 1 61.9% 28.8% 8.2% 1% 0.3% 5 4 3 2 1 61.9% 28.8% 7.5% 0.8% 7.6 61.9% 28.8% 7.5% 1.2% 7.6 61.9% 28.8% 7.5% 7.6 61.9% 28.8% 7.5% 7.6 61.9% 28.8% 7.5% 7.6 61.9% 7.5% 7.5% 7.5% 7.6 61.9% 7.5% 7.5% 7.5% 7.5% 7.5% 7.5% 7.5% 7.5

			Beille	graphice 17(20
^{8.23)} Professors' use of the learning management system improves my learning (Canvas.).	Strongly Agree	$\begin{array}{c ccccccccccccccccccccccccccccccccccc$	Strongly Disagree	n=724 av.=4.22 md=4 dev.=0.94
^{8.24)} Classroom attendance improves my learning.	Strongly Agree	318 185 171 35 21 43.6% 25.3% 23.4% 4.8% 2.9% 5 4 3 2 1	Strongly Disagree	n=730 av.=4.02 md=4 dev.=1.06
^{8.25)} College textbooks improve my learning.	Strongly Agree	$ \begin{array}{cccccccccccccccccccccccccccccccccccc$	Strongly Disagree	n=725 av.=3.53 md=4 dev.=1.15
 ^{8.26)} Professors' use of instructional technology improves my learning. 	Strongly Agree	272 270 144 25 8 37.8% 37.6% 20% 3.5% 1.1%	Strongly Disagree	n=719 av.=4.08 md=4 dev.=0.9
^{8.27)} Online classes are academically rigorous.	Strongly Agree	5 4 3 2 1 196 187 272 49 21 27% 25.8% 37.5% 6.8% 2.9%	Strongly Disagree	n=725 av.=3.67 md=4 dev.=1.03
^{8.28)} Traditional on-campus classes are academically rigorous.	Strongly Agree	5 4 3 2 1 $156 202 307 45 10$ $21.7% 28.1% 42.6% 6.3% 1.4%$ $5 4 3 2 1$	Strongly Disagree	n=720 av.=3.62 md=3 dev.=0.94
^{8.29)} Students learn well in online classes.	Strongly Agree	5 4 3 2 1 $144 216 235 85 47$ $19.8% 29.7% 32.3% 11.7% 6.5%$ $5 4 3 2 1$	Strongly Disagree	n=727 av.=3.45 md=3 dev.=1.13
^{8.30)} Students learn well in traditional on-campus classes.	Strongly Agree	$\begin{array}{c ccccccccccccccccccccccccccccccccccc$	Strongly Disagree	n=723 av.=4.08 md=4 dev.=0.82
^{8.31)} Students learn well in hybrid/blended courses (mix of both online and on-campus).	Strongly Agree	$ \begin{array}{cccccccccccccccccccccccccccccccccccc$	Strongly Disagree	n=725 av.=3.81 md=4 dev.=0.87
 ^{8.32)} Students learn well in Flex courses (students choose to attend class in person or online/remotely) 	Strongly Agree	$\begin{array}{c ccccccccccccccccccccccccccccccccccc$	Strongly Disagree	n=724 av.=3.95 md=4 dev.=0.91
 ^{8.33)} Learning information from my classes is important to me. 	Strongly Agree	$\begin{array}{c ccccccccccccccccccccccccccccccccccc$	Strongly Disagree	n=726 av.=4.55 md=5 dev.=0.66
^{8.34)} I enjoy learning new information.	Strongly Agree	$\begin{array}{c ccccccccccccccccccccccccccccccccccc$	Strongly Disagree	n=726 av.=4.53 md=5 dev.=0.65

^{8.35)} I enjoy being challenged in my classes.	Strongly Agree	262 268 147 36 10 36.2% 37.1% 20.3% 5% 1.4% Strongly Disagree n=723 av.=4.02 md=4 dev.=0.9.4	-
^{8.36)} The information I learn in my classes will benefit me in the future.	Strongly Agree	5 4 3 2 1 398 223 81 17 2 55.2% 30.9% 11.2% 2.4% 0.3% 5 4 3 2 1 Strongly Disagree n=721 av.=4.38 md=5 dev.=0.8	
^{8.37)} Receiving a good grade in my classes is important to me.	Strongly Agree	552 138 25 4 0 76.8% 19.2% 3.5% 0.6% 0% 19.2% 3.5% 0.6% 0% 19.2% 3.5% 0.6% 0% 19.2% 0%	

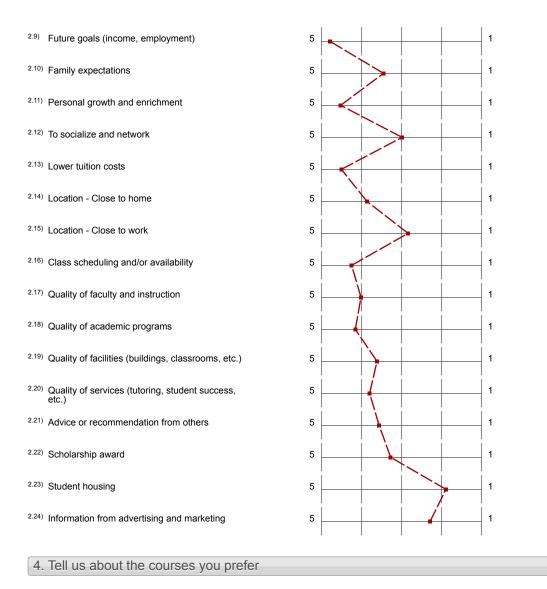
Profile

Compilation:

Demographics FA 20

Values used in the profile line: Mean

2. About You



n=744	av.=4.78	md=5.00	dev.=0.55
n=741	av.=3.45	md=4.00	dev.=1.46
n=735	av.=4.52	md=5.00	dev.=0.85
n=736	av.=2.98	md=3.00	dev.=1.40
n=741	av.=4.50	md=5.00	dev.=0.95
n=741	av.=3.86	md=4.00	dev.=1.33
n=735	av.=2.83	md=3.00	dev.=1.57
n=739	av.=4.24	md=5.00	dev.=1.04
n=738	av.=4.01	md=4.00	dev.=1.14
n=738	av.=4.15	md=4.00	dev.=1.07
n=734	av.=3.61	md=4.00	dev.=1.24
n=738	av.=3.79	md=4.00	dev.=1.22
n=734	av.=3.56	md=4.00	dev.=1.34
n=737	av.=3.27	md=3.00	dev.=1.62
n=736	av.=1.88	md=1.00	dev.=1.36
n=737	av.=2.28	md=2.00	dev.=1.41



n=740	av.=4.40	md=5.00	dev.=1.07
n=742	av.=3.84	md=4.00	dev.=1.28
n=737	av.=3.96	md=4.00	dev.=1.31
n=737	av.=3.16	md=3.00	dev.=1.44

others

4.4)

1

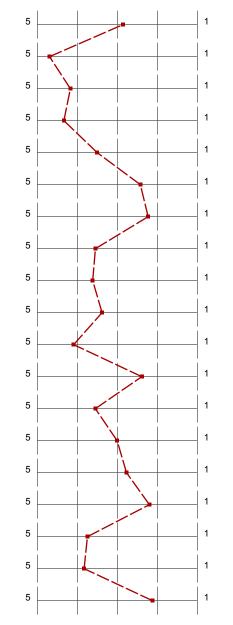
1

1

1

Demographics FA 20

- 4.5) Recommendation that the class is more challenging than others ^{4.6)} Fits with future goals 4.7) Personal interest 4.8) 16-Week format 4.9) 8-week format 4.10) 4-week format 4.11) 2-week format (interim courses) 4.12) Traditional on-campus courses ^{4.13)} Fully online courses 4.14) Courses that are hybrid (a mixture of online and on-campus requirements) 4.15) Flex Courses (students choose to attend in person or online/remotely) ^{4.16)} Courses taught in early morning -- before 9:00 am 4.17) Courses taught later in the morning -- between 9 am and noon ^{4.18)} Courses taught in the afternoon -- between noon and 5:00 pm ^{4.19)} Courses taught in the evening -- 5:00 pm to 8:00 pm 4.20) Courses taught at night -- after 8:00 pm 4.21) Courses taught on Monday/Wednesday 4.22) Courses taught on Tuesday/Thursday
- ^{4.23)} Courses taught on Friday and/or Saturday



n	=735	av.=2.86	md=3.00	dev.=1.36
n	=739	av.=4.70	md=5.00	dev.=0.73
n	=737	av.=4.17	md=5.00	dev.=1.14
n	=737	av.=4.34	md=5.00	dev.=1.07
n	=734	av.=3.50	md=4.00	dev.=1.25
n	=726	av.=2.42	md=2.00	dev.=1.36
n	=723	av.=2.23	md=2.00	dev.=1.39
n	=737	av.=3.55	md=4.00	dev.=1.43
n	=733	av.=3.62	md=4.00	dev.=1.45
n	=730	av.=3.38	md=4.00	dev.=1.39
n	=735	av.=4.09	md=5.00	dev.=1.21
n	=733	av.=2.39	md=2.00	dev.=1.43
n	=730	av.=3.55	md=4.00	dev.=1.53
n	=732	av.=3.01	md=3.00	dev.=1.50
n	=733	av.=2.77	md=3.00	dev.=1.60
n	=731	av.=2.20	md=1.00	dev.=1.51
n	=734	av.=3.75	md=4.00	dev.=1.31
n	=732	av.=3.83	md=4.00	dev.=1.25
n	=733	av.=2.12	md=1.00	dev.=1.40

6. Regarding paying for college, what percentage (%) comes from the following?

6.1)	Self-Financed	0%	
6.2)	Paid by parent or guardian	0%	
6.3)	Student loans	0%	
6.4)	Grants	0%	
6.5)	Scholarships	0%	
6.6)	GI Bill	0%	

n=707	av.=7.83	md=10.00	dev.=3.86
n=681	av.=9.53	md=11.00	dev.=2.98
n=680	av.=8.95	md=11.00	dev.=3.36
n=690	av.=8.00	md=11.00	dev.=3.87
n=684	av.=8.57	md=11.00	dev.=3.67
n=672	av.=10.20	md=11.00	dev.=2.55

6

6

100%

100%

100%

100%

100%

100%

av.=7.04 md=8.00 dev.=3.66

av.=6.92 md=7.00 dev.=3.61

av.=8.52 md=10.00 dev.=3.37

av.=10.29 md=11.00 dev.=2.18

av.=10.56 md=11.00 dev.=1.75

av.=10.20 md=11.00 dev.=2.17

av.=8.50 md=10.00 dev.=3.47

n=715

n=702

n=681

n=659

n=658

n=666

n=680

7. Regarding books for your classes, what percentage (%) do you?

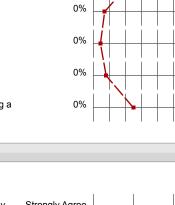
- ^{7.1)} Buy a printed hard copy textbook
- 7.2) Buy a digital copy (Publisher site)

7.3) Rent a textbook

- ^{7.4)} Use the copy of the textbook on file in the Library
- 7.5) Share a textbook with a fellow student
- ^{7.6)} Make due without a book
- ^{7.7)} Have a class that doesn't require purchasing a textbook

8. What are your perceptions?

8.1)	My high school academic studies adequately prepared me for college-level math and science.	Strongly Agree	Strongly Disagree	n=739	av.=3.12	md=3.00	dev.=1.24
8.2)	My high school academic studies adequately prepared me for college-level English and writing.	Strongly Agree	Strongly Disagree	n=738	av.=3.42	md=4.00	dev.=1.26
8.3)	My ethical behavior will increase my chance of success.	Strongly Agree	Strongly Disagree	n=736	av.=4.31	md=5.00	dev.=0.90
8.4)	I understand the meaning of plagiarism.	Strongly Agree	Strongly Disagree	n=738	av.=4.78	md=5.00	dev.=0.57
8.5)	I believe plagiarism should result in a failing grade on an assignment.	Strongly Agree	Strongly Disagree	n=736	av.=4.26	md=5.00	dev.=0.96
8.6)	I benefit from studying with other students.	Strongly Agree	Strongly Disagree	n=737	av.=3.29	md=3.00	dev.=1.14
8.7)	I feel as if my classmates assist my learning.	Strongly Agree	Strongly Disagree	n=736	av.=3.18	md=3.00	dev.=1.09
8.8)	I feel as if my classes are a learning community.	Strongly Agree	Strongly Disagree	n=733	av.=3.60	md=4.00	dev.=1.03
8.9)	I feel comfortable asking my professors for help.	Strongly Agree	Strongly Disagree	n=734	av.=3.91	md=4.00	dev.=1.05
8.10)	I seek help from faculty during class when I do not understand something.	Strongly Agree	Strongly Disagree	n=734	av.=3.69	md=4.00	dev.=1.13
8.11)	I seek help from faculty outside of class when I do not understand something.	Strongly Agree	Strongly Disagree	n=731	av.=3.69	md=4.00	dev.=1.13
8.12)	The effort I put forth in college will be worthwhile.	Strongly Agree	Strongly Disagree	n=733	av.=4.51	md=5.00	dev.=0.71
8.13)	My college education will have a positive impact on my income earning potential.	Strongly Agree	Strongly Disagree	n=736	av.=4.53	md=5.00	dev.=0.75
8.14)	I believe good writing skills will improve my income potential.	Strongly Agree	Strongly Disagree	n=733	av.=4.19	md=4.00	dev.=0.92
8.15)	I believe good quantitative reasoning (i.e. math) skills will improve my income earning potential.	Strongly Agree	Strongly Disagree	n=732	av.=4.05	md=4.00	dev.=0.98
8.16)	I am satisfied with the quality of education I receive at Rose State College.	Strongly Agree	Strongly Disagree	n=732	av.=4.21	md=4.00	dev.=0.83
8.17)	The educational quality at Rose State College is better than other local community colleges.	Strongly Agree	Strongly Disagree	n=729	av.=3.80	md=4.00	dev.=0.93
8.18)	I have a well defined educational goal.	Strongly Agree	Strongly Disagree	n=733	av.=4.32	md=5.00	dev.=0.89



0%

0%

0%

100%

100%

100%

100%

100%

100%

100%

Demographics FA 20

8.19) I have been successful in achieving my goals.	Strongly Agree		Strongly Disagree	n=733	av.=4.06	md=4.00	dev.=0.94
8.20) I am confident that I will be successful in my classes.	Strongly Agree	├─ <u></u> <u></u> 	Strongly Disagree	n=729	av.=4.19	md=4.00	dev.=0.89
8.21) I am confident that I will be able to achieve my future educational goals.	Strongly Agree		Strongly Disagree	n=728	av.=4.37	md=5.00	dev.=0.80
8.22) Showing up to class on time improves my learning.	Strongly Agree		Strongly Disagree	n=730	av.=4.30	md=5.00	dev.=0.84
8.23) Professors' use of the learning management system improves my learning (Canvas.).	Strongly Agree		Strongly Disagree	n=724	av.=4.22	md=4.00	dev.=0.94
8.24) Classroom attendance improves my learning.	Strongly Agree		Strongly Disagree	n=730	av.=4.02	md=4.00	dev.=1.06
8.25) College textbooks improve my learning.	Strongly Agree		Strongly Disagree	n=725	av.=3.53	md=4.00	dev.=1.15
8.26) Professors' use of instructional technology improves my learning.	Strongly Agree		Strongly Disagree	n=719	av.=4.08	md=4.00	dev.=0.90
8.27) Online classes are academically rigorous.	Strongly Agree		Strongly Disagree	n=725	av.=3.67	md=4.00	dev.=1.03
8.28) Traditional on-campus classes are academically rigorous.	Strongly Agree		Strongly Disagree	n=720	av.=3.62	md=3.00	dev.=0.94
8.29) Students learn well in online classes.	Strongly Agree		Strongly Disagree	n=727	av.=3.45	md=3.00	dev.=1.13
8.30) Students learn well in traditional on-campus classes.	Strongly Agree		Strongly Disagree	n=723	av.=4.08	md=4.00	dev.=0.82
8.31) Students learn well in hybrid/blended courses (mix of both online and on-campus).	Strongly Agree		Strongly Disagree	n=725	av.=3.81	md=4.00	dev.=0.87
8.32) Students learn well in Flex courses (students choose to attend class in person or online/ remotely)	Strongly Agree		Strongly Disagree	n=724	av.=3.95	md=4.00	dev.=0.91
8.33) Learning information from my classes is important to me.	Strongly Agree		Strongly Disagree	n=726	av.=4.55	md=5.00	dev.=0.66
8.34) I enjoy learning new information.	Strongly Agree		Strongly Disagree	n=726	av.=4.53	md=5.00	dev.=0.65
^{8.35)} I enjoy being challenged in my classes.	Strongly Agree		Strongly Disagree	n=723	av.=4.02	md=4.00	dev.=0.94
^{8.36)} The information I learn in my classes will benefit me in the future.	Strongly Agree		Strongly Disagree	n=721	av.=4.38	md=5.00	dev.=0.80
8.37) Receiving a good grade in my classes is important to me.	Strongly Agree		Strongly Disagree	n=719	av.=4.72	md=5.00	dev.=0.55