Ed Demographics Survey FA18 No. of responses = 497



	Survey Res	ults			
Legend Question text	Absolute Frequencies of answers Relative Frequencies of answers Left pole		Quantile 25 25% Right pole		n=No. of responses av.=Mean md=Median dev.=Std. Dev. ab.=Abstention
2. About You					
^{2.1)} Sex					
	Male			119	n=494
	Female (375	
^{2.2)} What is your age group?					
	19 or younger (152	n=496
	20-24 (105	
	25-29 (59	
	30-34 (39	
	35-39 (44	
	40 or older (97	
^{2.3)} Race/Ethnicity (<i>select all</i>					
	American Indian or Alaska Native			66	n=497
	Asian]		20	
	White			347	
	Black or African American (89	
	Hispanic/Latino or Spanish Origin (-			46	
	Native Hawaiian or Other Pacific Islander 🛽			4	
^{2.4)} Which do you have?					
	GED (46	n=495
	High School Diploma			424	
	Neither)		25	
		·			

2.5)	What type of high school did you graduate from or last attend?				
	Public High School	\square		419	n=496
	Private High School	0		14	
	Online High School	Ō		7	
	Charter School	0		8	
	Home School	\Box		29	
	None	0		19	
2.6)	How many miles is your current residence from Rose State College?				
	0 - 5	\square		117	n=494
	6 - 15	\square		148	
	16 - 30	\square		145	
	31 - 45	\square		42	
	46 - 60	0		18	
	61+	0		24	
2.7)	What are your housing arrangements?				
	On-campus	0		23	n=495
	Off campus with parent/guardian	\square		183	
	Off campus without parent/guardian	\square		289	
2.8)	What is the highest grade level achieved by any parent or guardian?				
	Middle School	0		11	n=493
	High School/GED	\square		200	
	College	\square		255	
	Unknown	\bigcirc		27	
2.9)	Future goals (income, employment) 5		405 59 19 7 4 82% 11.9% 3.8% 1.4% 0.8% 5 4 3 2 1	1	n=494 av.=4.73 md=5 dev.=0.68
2.10)	Family expectations 5		176 88 105 51 71 35.8% 17.9% 21.4% 10.4% 14.5% 5 4 3 2 1	1	n=491 av.=3.5 md=4 dev.=1.43
 2.11)	Personal growth and enrichment 5		$\begin{array}{c ccccccccccccccccccccccccccccccccccc$	1	n=494 av.=4.58 md=5 dev.=0.78
 2.12)	To socialize and network 5		97 77 148 75 94 19.8% 15.7% 30.1% 15.3% 19.1% 5 4 3 2 1	1	n=491 av.=3.02 md=3 dev.=1.37

 213) Lower tuition costs 214) Location - Close to home 216) Location - Close to home 216) Location - Close to work 219) Location - Close to work 210) Location - Close to work 211) Location - Close to work 212) Location - Close to work 213) Location - Close to work 214) Location - Close to work 214) Location - Close to work 215) Location - Close to work 216) Class scheduling and/or availability 217) Quality of faculty and instruction 218) Quality of faculty and instruction 219) Quality of facultities (buildings, classrooms, etc.) 210) Quality of services (tutoring, student success, etc.) 210) Quality of services (tutoring, student success, etc.) 210) Advice or recommendation from others 210) Location from others 211) Advice or recommendation from others 212) Scholarship award 	10,17110
$\frac{1}{2^{10}} \text{ Location - Close to work} = \frac{1}{9} + $	n=490 av.=4.43 md=5 dev.=1.03
2:19 Location - Close to work 5 $\frac{119}{9}$, $\frac{9}{14}$, $\frac{97}{14}$, $\frac{97}{14}$, $\frac{97}{143}$, $\frac{97}{143}$, $\frac{119}{143}$	n=493 av.=3.83 md=4 dev.=1.39
$\begin{array}{c} 2^{16} \text{ Class scheduling and/or availability} \\ 2^{16} \text{ Class scheduling and/or availability} \\ \\ 1^{216} \text{ Quality of faculty and instruction} \\ \\ 2^{17} \text{ Quality of faculty and instruction} \\ \\ \\ 2^{18} \text{ Quality of academic programs} \\ \\ 2^{19} \text{ Quality of academic programs} \\ \\ 2^{19} \text{ Quality of facilities (buildings, classrooms, etc.)} \\ \\ \\ 2^{20} \text{ Quality of services (tutoring, student success, etc.)} \\ \\ \\ 2^{20} \text{ Quality of services (tutoring, student success, etc.)} \\ \\ \\ \\ \\ \\ \\ \\ \\ \\ \\ \\ \\ \\ \\ \\ \\ \\ \\$	n=490 av.=2.86 md=3 dev.=1.59
$ \begin{array}{c} 2.17 \\ \text{Quality of faculty and instruction} \\ \begin{array}{c} 5 \\ 2.18 \\ \text{Quality of academic programs} \end{array} \\ \begin{array}{c} 5 \\ 2.18 \\ \text{Quality of academic programs} \end{array} \\ \begin{array}{c} 5 \\ 2.18 \\ \text{Quality of academic programs} \end{array} \\ \begin{array}{c} 5 \\ 2.18 \\ \text{Quality of facilities (buildings, classrooms, etc.)} \end{array} \\ \begin{array}{c} 5 \\ 2.19 \\ \text{Quality of facilities (buildings, classrooms, etc.)} \end{array} \\ \begin{array}{c} 5 \\ 2.29 \\ \text{Quality of services (tutoring, student success, etc.)} \end{array} \\ \begin{array}{c} 5 \\ 2.29 \\ \text{Quality of services (tutoring, student success, etc.)} \end{array} \\ \begin{array}{c} 5 \\ 38.4\% & 24.7\% & 21.6\% & 6.7\% & 8.2\% \\ 5 \\ 4 \\ 3 \\ 2 \\ 1 \\ 1 \\ 1 \\ 1 \\ 1 \\ 1 \\ 1 \\ 1 \\ 1$	n=488 av.=4.23 md=5 dev.=1.04
2.18) Quality of academic programs 2.19) Quality of facilities (buildings, classrooms, etc.) 2.20) Quality of services (tutoring, student success, etc.) 2.21) Advice or recommendation from others 2.22) Sabalarabia august 2.23) Sabalarabia august 2.24) Sabalarabia august 2.24) Sabalarabia august 2.24) Sabalarabia august 2.24) Sabalarabia august 2.25) Quality of services (tutoring, student success, etc.) 2.24) Sabalarabia august 2.25) Sabalarabia august 2.24) Sabalarabia august 2.25) Sabalarabia august 2.24) Sabalarabia august 2.24) Sabalarabia august 2.24) Sabalarabia august 2.25) Sabalarabia august 2.24) Sabalarabia august 2.24) Sabalarabia august 2.25) Sabalarabia august 2.26) Sabalarabia august 2.26) Sabalarabia august 2.26) Sabalarabia august 2.27) Sabalarabia august 2.28) Sabalarabia august 2.29) Sabalarabia august 2.20) Sabalarabia august 2.20) Sabalarabia august 2.21) Advice august 2.21) Advice august 2.21) Advice august 2.21) Advice august 2.21) Advice august 2.22) Sabalarabia august 2.23) Sabalarabia august 2.24) Sabalarabia august 2.24) Sabalarabia august 2.25) Sabalarabia august 2.26) Sabalarabia august 2.26) Sabalarabia august 2.26) Sabalarabia august 2.27) Sabalarabia august 2.28) Sabalarabia august 2.29) Sabalarabia august 2.29) Sabalarabia august 2.20) Sabalarabia august 2.20) Sabalarabia august 2.21) Advice august 2.22) Sabalarabia august 2.23) Sabalarabia august 2.24) Sabalarabia august 2.24) Sabalarabia august 2.24) Sabalarabia august 2.25) Sabalarabia august 2.26) Sabalarabia august 2.2	n=492 av.=4.13 md=4 dev.=1.06
2.19) Quality of facilities (buildings, classrooms, etc.) 2.20) Quality of services (tutoring, student success, etc.) 2.21) Advice or recommendation from others 2.22) Scholarship award 2.22) Scholarship award 2.23) Scholarship award	n=491 av.=4.24 md=5 dev.=1.02
^{2.20)} Quality of services (tutoring, student success, etc.) ^{2.20)} Advice or recommendation from others ^{2.21)} Advice or recommendation from others ^{2.22)} Scholarphin sward ^{2.22)} Scholarphin sward	n=490 av.=3.75 md=4 dev.=1.18
2.21) Advice or recommendation from others $5 \frac{177 109 95 36 73}{36.1\% 22.2\% 19.4\% 7.3\% 14.9\%}{5 4 3 2 1} 1$ 2.22) Scholarphia sward	n=490 av.=3.79 md=4 dev.=1.25
^{2,22} Scholarship award <u>35% 14.7% 15.1% 4.7% 30.5%</u>	n=490 av.=3.57 md=4 dev.=1.42
	n=489 av.=3.19 md=3 dev.=1.67
$5 \ 4 \ 3 \ 2 \ 1$ 2.23) Student housing $5 \ 4 \ 3 \ 2 \ 1$ $5 \ 4 \ 3 \ 2 \ 1$ $1 \ 5 \ 3 \ 2 \ 4 \ 3 \ 2 \ 1$ $5 \ 4 \ 3 \ 2 \ 1$ $1 \ 5 \ 4 \ 3 \ 2 \ 1$ $1 \ 5 \ 4 \ 3 \ 2 \ 1$ $1 \ 5 \ 4 \ 3 \ 2 \ 1$ $1 \ 5 \ 4 \ 3 \ 2 \ 1$ $1 \ 5 \ 4 \ 3 \ 2 \ 1$ $1 \ 5 \ 4 \ 3 \ 2 \ 1$ $1 \ 5 \ 4 \ 3 \ 2 \ 1$ $1 \ 5 \ 4 \ 3 \ 2 \ 1$ $1 \ 5 \ 4 \ 3 \ 2 \ 1$ $1 \ 5 \ 5 \ 4 \ 3 \ 2 \ 1$ $1 \ 5 \ 5 \ 5 \ 5 \ 5 \ 5 \ 5 \ 5 \ 5 \ $	n=489 av.=1.89 md=1 dev.=1.4
$\frac{5}{4}$	n=490 av.=2.24 md=2 dev.=1.37

3. About Your College Experience		
^{3.1)} Total college credit hours completed		
0 (first semester student)	106	n=496
1-15	84	
16-30	87	
31-45	58	
46-60	51	
61 or more	110	
^{3.2)} When do you expect to graduate from Rose State College?		
This semester	28	n=495
Next semester	77	
1 - 2 years	219	
2 - 3 years	113	
more than 3 years	16	
Non-degree seeking	42	
^{3.3)} Which Academic Division is associated with your major?		
Business & Information Technology	107	n=495
Engineering & Science	57	
Humanities	58	
Social Sciences	83	
Health Sciences	148	
Unknown/Undecided	42	
^{3.4)} How many colleges other than Rose State College have you attended?		
0	271	n=494
1	122	
2 or more	101	
^{3.5)} What is your current GPA?		
no GPA, this is my first semester	103	n=492
Less than 2.40	37	
2.40 - 2.79	61	
2.80 - 3.19	70	
3.20 - 3.59	106	
3.60 and above	115	

3.6)	How many hours do you typically study outside of class pe	r week?				
		0 - 5			141	n=493
		6 - 10			199	
		11 - 15			74	
		16 - 20			38	
	1	more than 20			41	
3.7)	What is the highest college credential you expect to achiev	/e?				
		None			40	n=495
		Certification ()			13	
		Associates			128	
		Bachelors			184	
	Graduate	e (Masters +)			130	
4.	Tell us about the courses you prefer					
4.1)	Time of the day	5	356 81 32 72.7% 16.5% 6.5%	3 18 0.6% 3.7%	1	n=490 av.=4.54 md=5 dev.=0.93
4.2)	The professor teaching the class	5			1	n=491 av.=3.91 md=4 dev.=1.22
4.3)	Day of the week	5			1	n=489 av.=4 md=4 dev.=1.23
4.4)	Recommendation that the class is easier than others	5	131 80 124 26.7% 16.3% 26.1 5 4 3		1	n=491 av.=3.2 md=3 dev.=1.44
4.5)	Recommendation that the class is more challenging than others	5	80 74 15: 16.3% 15.1% 329 5 4 3	773 106 14.9% 21.6%	1	n=490 av.=2.9 md=3 dev.=1.35
4.6)	Fits with future goals	5	380 76 28 77.2% 15.4% 5.79 5 4 3	2 1	1	n=492 av.=4.68 md=5 dev.=0.68
4.7)	Personal interest	5		2 1	1	n=488 av.=4.24 md=5 dev.=1.02
4.8)	16-Week format	5			1	n=491 av.=4.31 md=5 dev.=1.06

5	$\begin{array}{c ccccccccccccccccccccccccccccccccccc$	n=488 av.=3.51 md=4 dev.=1.27
5	48 38 125 85 182 10% 7.9% 26.2% 17.8% 38.1%	n=478 av.=2.34 md=2 dev.=1.32
5	60 36 92 81 211 12.5% 7.5% 19.2% 16.9% 44% 1 1 1 1 1 5 4 3 2 1	n n=480 av.=2.28 md=2 dev.=1.41
5	237 92 87 33 40 48.5% 18.8% 17.8% 6.7% 8.2%	n=489 av.=3.93 md=4 dev.=1.29
5	150 91 120 50 77 30.7% 18.6% 24.6% 10.2% 15.8%	n=488 av.=3.38 md=3 dev.=1.42
5	97 134 104 66 85 20% 27.6% 21.4% 13.6% 17.5% 5 4 3 2 1	n=486 av.=3.19 md=3 dev.=1.37
5	57 36 81 81 231 11.7% 7.4% 16.7% 16.7% 47.5%	n n=486 av.=2.19 md=2 dev.=1.4
5	201 80 59 32 116 41.2% 16.4% 12.1% 6.6% 23.8%	n n=488 av.=3.45 md=4 dev.=1.62
5	87 83 109 59 148 17.9% 17.1% 22.4% 12.1% 30.5% 5 4 3 2 1	n n=486 av.=2.8 md=3 dev.=1.48
5	142 55 67 67 155 29.2% 11.3% 13.8% 13.8% 31.9% 5 4 3 2 1	n=486 av.=2.92 md=3 dev.=1.64
5	$\begin{array}{cccccccccccccccccccccccccccccccccccc$	n=484 av.=2.21 md=1 dev.=1.49
5	$\begin{array}{c ccccccccccccccccccccccccccccccccccc$	n=487 av.=3.82 md=4 dev.=1.28
	5 5 5 5 5 5 5 5 5 5 5 5	5 5 4 $30.3%$ $25.2%$ $6.8%$ $11.9%$ 5 4 3 2 $1.9%$ 32.125 $8.8%$ 32.13 32 1 $48,3$ $38,125$ 32 $1.1%$ 32 $11.1%$ 32 $12.5%$ $7.5%$ $19.2%$ $16.9%$ 12.0 $30.7%$ $18.6%$ $17.8%$ $6.7%$ $8.2%$ $15.0%$ $12.0%$ 5 4 3 2 1 $32.1%$ $12.0%$ 5 4 3 2 1 $30.7%$ $18.6%$ $17.8%$ $6.7%$ $8.2%$ $15.0%$ $10.2%$ $15.8%$ $10.2%$ 1

^{4.21)} Courses taught on Tuesday/Thursday	$5 \begin{array}{c ccccccccccccccccccccccccccccccccccc$	1	n=489 av.=3.92 md=4 dev.=1.23
^{4.22)} Courses taught on Friday and/or Saturday	5 46 9.5% 8.2% 15.7% 13.4% 53.2% 5 5 4 3 258 15.7% 13.4% 53.2% 5 5 4 3 2 1 1 3 4 5 2 5 5 2 5 5 5 5 5 5 5 5 5 5 5 5 5	1	n=485 av.=2.07 md=1 dev.=1.37
5. About Your College Resources			
^{5.1)} How many hours do you typically work per week for pay?			105
	- 10	147	n=495
	- 20	78	
	- 30	69	
	- 40	116	
more that	n 40 ()	85	
^{5.2)} Which best describes your household earned income?			
\$0 - \$24	,999	188	n=484
\$25,000 - \$49	,999	134	
\$50,000 - \$74	,999	89	
\$75,0	00 +	73	
^{5.3)} Which devices do you have as resources (check all that apply):			
Desktop comp	buter	179	n=497
Laptop comp		454	
Smartpl		459	
Tablet (iPad, Kindle,	etc.)	194	
^{5.4)} What type of internet access do you have at home (check all that	apply)?		
High-speed cable internet set		348	n=497
Other high speed internet set	rvice	85	
Satellite internet set		40	
Hot	spot	90	
٨	lone	14	
6. Regarding paying for college, what percentage (%) comes	s from the following?		
^{6.1)} Self-Financed	0% 187 81 34 20 12 22 8 5 12 11 98 39.9% 13% 72% 4.3% 2.6% 4.7% 1.7% 1.1% 2.6% 2.3% 20.9% 11 10 9 8 7 6 5 4 3 2 1	100%	n=470 av.=7.59 md=10 dev.=4.03
^{6.2)} Paid by parent or guardian	0% 11 10 9 8 7 6 5 4 3 2 1	100%	n=455 av.=9.45 md=11 dev.=3.01

^{6.3)} Student loans	0%	n=455 av.=8.77 md=11 dev.=3.46
^{6.4)} Grants	0% 11 10 9 8 7 6 5 4 3 2 1 228 15 13 13 13 31 9 12 28 23 73 49.9% 3.3% 2.8% 2.8% 6.8% 2% 2.6% 6.1% 5% 15.9% 100%	n=458 av.=7.54 md=10 dev.=4.06
^{6.5)} Scholarships	293 29 13 10 7 23 5 9 16 15 31 65% 6.4% 2.9% 2.2% 1.6% 5.1% 1.1% 2% 3.5% 3.3% 6.9% 0%	n=451 av.=9.02 md=11 dev.=3.35
^{6.6)} GI Bill	0% 11 10 9 8 7 6 5 4 3 2 1 11 10 9 8 7 6 5 4 3 2 1	n=442 av.=10.22 md=11 dev.=2.49
7. Regarding books for your classes, what percentage (%) do you?	
^{7.1)} Buy a printed hard copy textbook	0% 11 10 9 8 7 6 5 4 3 2 1 96 50 29 23 20 85 17 8 16 24 105 178 34% 5.1% 222% 100%	n=473 av.=6.28 md=6 dev.=3.78
^{7.2)} Buy a digital copy (Publisher site)	0% 144 44 40 40 20 57 9 13 18 14 57 31.8% 9.6% 8.8% 8.8% 4.4% 12.5% 2% 2.9% 3.9% 3.1% 12.5% 100%	n=456 av.=7.5 md=8.5 dev.=3.53
^{7.3)} Rent a textbook	0% 198 38 23 24 17 42 3 24 19 14 56 43,2% 8,3% 5% 52% 3,7% 92% 0,7% 5,2% 4,1% 3,1% 12,2% 100% 11 10 9 8 7 6 5 4 3 2 1	n=458 av.=7.82 md=10 dev.=3.7
^{7.4)} Use the copy of the textbook on file in the Library	$0\% \underbrace{\begin{array}{ccccccccccccccccccccccccccccccccccc$	n=433 av.=10.29 md=11 dev.=2.08
^{7.5)} Share a textbook with a fellow student	$0\% \underbrace{\begin{smallmatrix} & 303 & 12 & 7 & 4 & 2 & 5 & 1 & 3 & 2 & 1 & 6 \\ 90.1\% & 2.8\% & 1.6\% & 0.9\% & 0.5\% & 1.1\% & 0.2\% & 0.7\% & 0.5\% & 1.4\% \\ & & & & & & & & & & & \\ 11 & 10 & 9 & 8 & 7 & 6 & 5 & 4 & 3 & 2 & 1 \\ \hline \end{array} $	n=436 av.=10.58 md=11 dev.=1.62
^{7.6)} Make due without a book	0% 11 10 9 8 7 6 5 4 3 2 1 100%	n=441 av.=10.17 md=11 dev.=2.08
^{7.7)} Have a class that doesn't require purchasing a textbook	0% 11 10 9 8 7 6 5 4 3 2 1 100%	n=443 av.=9.31 md=11 dev.=2.95
8 What are your perceptions?		

8. What are your perceptions?

			Ed Bolliographice e	
^{8.1)} My high school academic studies adequately prepared me for college-level math and science.	Strongly Agree	$\begin{array}{c ccccccccccccccccccccccccccccccccccc$	Strongly Disagree	n=490 av.=3.16 md=3 dev.=1.27
^{8.2)} My high school academic studies adequately prepared me for college-level English and writing.	Strongly Agree	$ \begin{array}{cccccccccccccccccccccccccccccccccccc$	Strongly Disagree	n=490 av.=3.54 md=4 dev.=1.23
^{8.3)} My ethical behavior will increase my chance of success.	Strongly Agree	$\begin{array}{c ccccccccccccccccccccccccccccccccccc$	Strongly Disagree	n=491 av.=4.36 md=5 dev.=0.85
^{8.4)} I understand the meaning of plagiarism.	Strongly Agree	$ \begin{array}{c ccccccccccccccccccccccccccccccccccc$	Strongly Disagree	n=490 av.=4.74 md=5 dev.=0.56
^{8.5)} I believe plagiarism should result in a failing grade on an assignment.	Strongly Agree	$\begin{array}{c ccccccccccccccccccccccccccccccccccc$	Strongly Disagree	n=490 av.=4.31 md=5 dev.=0.9
^{8.6)} I benefit from studying with other students.	Strongly Agree	$\begin{array}{c ccccccccccccccccccccccccccccccccccc$	Strongly Disagree	n=491 av.=3.41 md=3 dev.=1.15
^{8.7)} I feel as if my classmates assist my learning.	Strongly Agree	$\begin{array}{c ccccccccccccccccccccccccccccccccccc$	Strongly Disagree	n=490 av.=3.33 md=3 dev.=1.11
^{8.8)} I feel as if my classes are a learning community.	Strongly Agree	$ \begin{array}{c ccccccccccccccccccccccccccccccccccc$	Strongly Disagree	n=490 av.=3.72 md=4 dev.=0.98
^{8.9)} I feel comfortable asking my professors for help.	Strongly Agree	204 156 92 26 14 41.5% 31.7% 18.7% 5.3% 2.8% 5 4 3 2 1	Strongly Disagree	n=492 av.=4.04 md=4 dev.=1.03
^{8.10)} I seek help from faculty during class when I do not understand something.	Strongly Agree	$\begin{array}{c ccccccccccccccccccccccccccccccccccc$	Strongly Disagree	n=490 av.=3.78 md=4 dev.=1.08
^{8.11)} I seek help from faculty outside of class when I do not understand something.	Strongly Agree	$\begin{array}{c ccccccccccccccccccccccccccccccccccc$	Strongly Disagree	n=489 av.=3.61 md=4 dev.=1.15
^{8.12)} The effort I put forth in college will be worthwhile.	Strongly Agree	$\begin{array}{c ccccccccccccccccccccccccccccccccccc$	Strongly Disagree	n=492 av.=4.54 md=5 dev.=0.73

^{8.13)} My college education will have a positive impact on my income earning potential.	Strongly Agree	$\begin{array}{c ccccccccccccccccccccccccccccccccccc$	Strongly Disagree	n=489 av.=4.49 md=5 dev.=0.81
^{8.14)} I believe good writing skills will improve my income potential.	Strongly Agree	$\begin{array}{c ccccccccccccccccccccccccccccccccccc$	Strongly Disagree	n=490 av.=4.18 md=4 dev.=0.96
^{8.15)} I believe good quantitative reasoning (i.e. math) skills will improve my income earning potential.	Strongly Agree	$ \begin{array}{cccccccccccccccccccccccccccccccccccc$	Strongly Disagree	n=492 av.=4 md=4 dev.=0.99
^{8.16)} I am satisfied with the quality of education I receive at Rose State College.	Strongly Agree	238 178 60 9 7 48.4% 36.2% 12.2% 1.8% 1.4%	Strongly Disagree	n=492 av.=4.28 md=4 dev.=0.85
 ^{8.17)} The educational quality at Rose State College is better than other local community colleges. 	Strongly Agree	153 95 227 6 8 31.3% 19.4% 46.4% 1.2% 1.6%	Strongly Disagree	n=489 av.=3.78 md=4 dev.=0.96
^{8.18)} I have a well defined educational goal.	Strongly Agree	271 143 64 10 3 55.2% 29.1% 13% 2% 0.6%	Strongly Disagree	n=491 av.=4.36 md=5 dev.=0.83
^{8.19)} I have been successful in achieving my goals.	Strongly Agree	5 4 3 2 1 $202 183 85 17 4$ $41.1% 37.3% 17.3% 3.5% 0.8%$ $5 4 3 2 1$	Strongly Disagree	n=491 av.=4.14 md=4 dev.=0.88
^{8.20)} I am confident that I will be successful in my classes.	Strongly Agree	5 4 3 2 1 $238 171 64 14 3$ $48.6% 34.9% 13.1% 2.9% 0.6%$ $5 4 3 2 1$	Strongly Disagree	n=490 av.=4.28 md=4 dev.=0.84
^{8.21)} I am confident that I will be able to achieve my future educational goals.	Strongly Agree	$\begin{array}{cccccccccccccccccccccccccccccccccccc$	Strongly Disagree	n=489 av.=4.39 md=5 dev.=0.78
^{8.22)} Showing up to class on time improves my learning.	Strongly Agree	$\begin{array}{cccccccccccccccccccccccccccccccccccc$	Strongly Disagree	n=490 av.=4.32 md=5 dev.=0.84
^{8.23)} Professors' use of the learning management system improves my learning (D2L, Canvas, etc.).	Strongly Agree	$\begin{array}{cccccccccccccccccccccccccccccccccccc$	Strongly Disagree	n=492 av.=4.17 md=4 dev.=0.92
^{8.24)} Classroom attendance improves my learning.	Strongly Agree	$\begin{array}{c ccccccccccccccccccccccccccccccccccc$	Strongly Disagree	n=489 av.=4.28 md=5 dev.=0.89

Strongly Agree	136 147 140 44 23 27.8% 30% 28.6% 9% 4.7% 5 4 3 2 1	Strongly Disagree	n=490 av.=3.67 md=4 dev.=1.11
Strongly Agree	$\begin{array}{c ccccccccccccccccccccccccccccccccccc$	Strongly Disagree	n=488 av.=4.14 md=4 dev.=0.88
Strongly Agree	$ \begin{array}{c ccccccccccccccccccccccccccccccccccc$	Strongly Disagree	n=489 av.=3.65 md=3 dev.=0.96
Strongly Agree	112 151 189 30 7 22.9% 30.9% 38.7% 6.1% 1.4% 5 4 3 2 1	Strongly Disagree	n=489 av.=3.68 md=4 dev.=0.94
Strongly Agree	$\begin{array}{c ccccccccccccccccccccccccccccccccccc$	Strongly Disagree	n=492 av.=3.41 md=3 dev.=1.04
Strongly Agree	178 216 90 3 3 36.3% 44.1% 18.4% 0.6% 0.6% 5 4 3 2 1	Strongly Disagree	n=490 av.=4.15 md=4 dev.=0.78
Strongly Agree	$ \begin{array}{c ccccccccccccccccccccccccccccccccccc$	Strongly Disagree	n=491 av.=3.72 md=4 dev.=0.97
Strongly Agree	$\begin{array}{c ccccccccccccccccccccccccccccccccccc$	Strongly Disagree	n=490 av.=4.52 md=5 dev.=0.65
Strongly Agree	306 148 36 2 0 62.2% 30.1% 7.3% 0.4% 0%	Strongly Disagree	n=492 av.=4.54 md=5 dev.=0.65
Strongly Agree	190 182 96 14 9 38.7% 37.1% 19.6% 2.9% 1.8%	Strongly Disagree	n=491 av.=4.08 md=4 dev.=0.93
Strongly Agree	$\begin{array}{c ccccccccccccccccccccccccccccccccccc$	Strongly Disagree	n=490 av.=4.42 md=5 dev.=0.75
Strongly Agree	383 80 25 3 0 78% 16.3% 5.1% 0.6% 0% 5 4 3 2 1	Strongly Disagree	n=491 av.=4.72 md=5 dev.=0.58
	Strongly Agree Strongly Agree Strongly Agree Strongly Agree Strongly Agree Strongly Agree Strongly Agree Strongly Agree Strongly Agree	Strongly Agree Strong	Strongly Agree 27.8% 30% 28.8% 9% 4.7% Strongly Agree 202 101 6 7 7 Strongly Agree 21.2% 2011 1.2% 1.4% 5 Strongly Agree 117. 12.6 0.0% 7.5 1.4% Strongly Agree 117. 12.6 20.9 30 7.5 Strongly Agree 117. 12.6 20.9 30 7.5 Strongly Agree 117. 12.6 0.0% 7.4% 1.4% Strongly Agree 11.3% 18.9% 0.1% 1.4% 4.5% Strongly Agree 11.3% 107. 16.9 2.2 1 Strongly Agree 11.4% 18.4% 0.6% 0.6% 0.6% Strongly Agree 118.3% 10.9% 2.4% 0.6% 0.6% 0.6% Strongly Agree 22.6% 0.3% 1.4% 0.6% 0.6% 0.6% Strongly Agree 118.3% 10.6% 2.4% 0.6% 0.6% 0.6% Strongly Agree 1

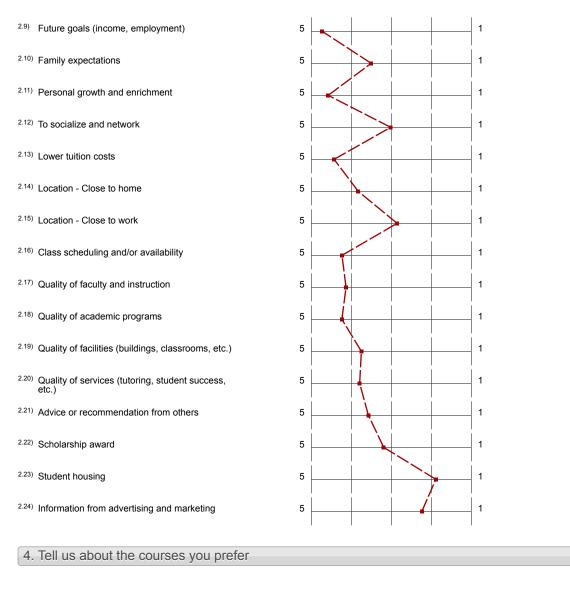
Profile

Compilation:

Ed Demographics Survey FA18

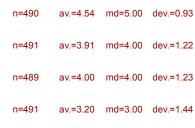
Values used in the profile line: Mean

2. About You



n=494	av.=4.73	md=5.00	dev.=0.68
n=491	av.=3.50	md=4.00	dev.=1.43
n=494	av.=4.58	md=5.00	dev.=0.78
n=491	av.=3.02	md=3.00	dev.=1.37
n=490	av.=4.43	md=5.00	dev.=1.03
n=493	av.=3.83	md=4.00	dev.=1.39
n=490	av.=2.86	md=3.00	dev.=1.59
n=488	av.=4.23	md=5.00	dev.=1.04
n=492	av.=4.13	md=4.00	dev.=1.06
n=491	av.=4.24	md=5.00	dev.=1.02
n=490	av.=3.75	md=4.00	dev.=1.18
n=490	av.=3.79	md=4.00	dev.=1.25
n=490	av.=3.57	md=4.00	dev.=1.42
n=489	av.=3.19	md=3.00	dev.=1.67
n=489	av.=1.89	md=1.00	dev.=1.40
n=490	av.=2.24	md=2.00	dev.=1.37

^{4.1)} Time of the day 5 1 ^{4.2)} The professor teaching the class 5 1 4.3) Day of the week 5 1 Recommendation that the class is easier than 5 1

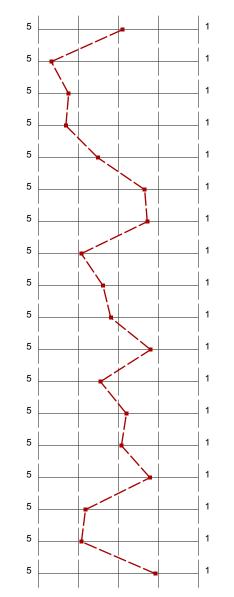



others

4.4)

Ed Demographics Survey FA18

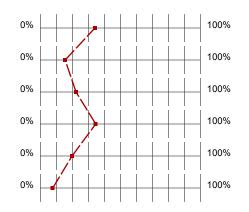
- 4.5) Recommendation that the class is more challenging than others ^{4.6)} Fits with future goals 4.7) Personal interest 4.8) 16-Week format 4.9) 8-week format 4.10) 4-week format ^{4.11)} 2-week format (interim courses) 4.12) Traditional on-campus courses ^{4.13)} Fully online courses $^{\rm 4.14)}$ Courses that are hybrid (a mixture of online and on-campus requirements) ^{4.15)} Courses taught in early morning -- before 9:00 am ^{4.16)} Courses taught later in the morning -- between 9 am and noon 4.17) Courses taught in the afternoon -- between noon and 5:00 pm ^{4.18)} Courses taught in the evening -- 5:00 pm to 8:00 pm ^{4.19)} Courses taught at night -- after 8:00 pm 4.20) Courses taught on Monday/Wednesday 4.21) Courses taught on Tuesday/Thursday
- 4.22) Courses taught on Friday and/or Saturday





6. Regarding paying for college, what percentage (%) comes from the following?

6.1) Self-Financed
6.2) Paid by parent or guardian
6.3) Student loans
6.4) Grants
6.5) Scholarships
6.6) GI Bill



n=470	av.=7.59	md=10.00	dev.=4.03
n=455	av.=9.45	md=11.00	dev.=3.01
n=455	av.=8.77	md=11.00	dev.=3.46
n=458	av.=7.54	md=10.00	dev.=4.06
n=451	av.=9.02	md=11.00	dev.=3.35
n=442	av.=10.22	md=11.00	dev.=2.49

av.=6.28 md=6.00 dev.=3.78

av.=7.50 md=8.50 dev.=3.53

av.=7.82 md=10.00 dev.=3.70

av.=10.29 md=11.00 dev.=2.08

av.=10.58 md=11.00 dev.=1.62

av.=10.17 md=11.00 dev.=2.08

av.=9.31 md=11.00 dev.=2.95

n=473

n=456

n=458

n=433

n=436

n=441

n=443

7. Regarding books for your classes, what percentage (%) do you?

0%

0%

0%

0%

0%

0%

0%

100%

100%

100%

100%

100%

100%

100%

- ^{7.1)} Buy a printed hard copy textbook
- 7.2) Buy a digital copy (Publisher site)
- 7.3) Rent a textbook
- 7.4) Use the copy of the textbook on file in the Library
- 7.5) Share a textbook with a fellow student
- ^{7.6)} Make due without a book
- ^{7.7)} Have a class that doesn't require purchasing a textbook

8. What are your perceptions?

8.1)	My high school academic studies adequately prepared me for college-level math and science.	Strongly Agree	Strongly Disagree	n=490	av.=3.16	md=3.00	dev.=1.27
8.2)	My high school academic studies adequately prepared me for college-level English and writing.	Strongly Agree	Strongly Disagree	n=490	av.=3.54	md=4.00	dev.=1.23
8.3)	My ethical behavior will increase my chance of success.	Strongly Agree	Strongly Disagree	n=491	av.=4.36	md=5.00	dev.=0.85
8.4)	I understand the meaning of plagiarism.	Strongly Agree	Strongly Disagree	n=490	av.=4.74	md=5.00	dev.=0.56
8.5)	I believe plagiarism should result in a failing grade on an assignment.	Strongly Agree	Strongly Disagree	n=490	av.=4.31	md=5.00	dev.=0.90
8.6)	I benefit from studying with other students.	Strongly Agree	Strongly Disagree	n=491	av.=3.41	md=3.00	dev.=1.15
8.7)	I feel as if my classmates assist my learning.	Strongly Agree	Strongly Disagree	n=490	av.=3.33	md=3.00	dev.=1.11
8.8)	I feel as if my classes are a learning community.	Strongly Agree	Strongly Disagree	n=490	av.=3.72	md=4.00	dev.=0.98
8.9)	I feel comfortable asking my professors for help.	Strongly Agree	Strongly Disagree	n=492	av.=4.04	md=4.00	dev.=1.03
8.10)	I seek help from faculty during class when I do not understand something.	Strongly Agree	Strongly Disagree	n=490	av.=3.78	md=4.00	dev.=1.08
8.11)	I seek help from faculty outside of class when I do not understand something.	Strongly Agree	Strongly Disagree	n=489	av.=3.61	md=4.00	dev.=1.15
8.12)	The effort I put forth in college will be worthwhile.	Strongly Agree	Strongly Disagree	n=492	av.=4.54	md=5.00	dev.=0.73
8.13)	My college education will have a positive impact on my income earning potential.	Strongly Agree	Strongly Disagree	n=489	av.=4.49	md=5.00	dev.=0.81
8.14)	I believe good writing skills will improve my income potential.	Strongly Agree	Strongly Disagree	n=490	av.=4.18	md=4.00	dev.=0.96
8.15)	I believe good quantitative reasoning (i.e. math) skills will improve my income earning potential.	Strongly Agree	Strongly Disagree	n=492	av.=4.00	md=4.00	dev.=0.99
8.16)	I am satisfied with the quality of education I receive at Rose State College.	Strongly Agree	Strongly Disagree	n=492	av.=4.28	md=4.00	dev.=0.85
8.17)	The educational quality at Rose State College is better than other local community colleges.	Strongly Agree	Strongly Disagree	n=489	av.=3.78	md=4.00	dev.=0.96
8.18)	I have a well defined educational goal.	Strongly Agree	Strongly Disagree	n=491	av.=4.36	md=5.00	dev.=0.83

Ed Demographics Survey FA18

8.19) I have been successful in achieving my goals.	Strongly Agree	Strongly Disagree	n=491	av.=4.14	md=4.00	dev.=0.88
^{8.20)} I am confident that I will be successful in my classes.	Strongly Agree	_ Strongly Disagree	n=490	av.=4.28	md=4.00	dev.=0.84
8.21) I am confident that I will be able to achieve my future educational goals.	Strongly Agree	Strongly Disagree	n=489	av.=4.39	md=5.00	dev.=0.78
8.22) Showing up to class on time improves my learning.	Strongly Agree	Strongly Disagree	n=490	av.=4.32	md=5.00	dev.=0.84
8.23) Professors' use of the learning management system improves my learning (D2L, Canvas, etc.).	Strongly Agree	Strongly Disagree	n=492	av.=4.17	md=4.00	dev.=0.92
8.24) Classroom attendance improves my learning.	Strongly Agree	Strongly Disagree	n=489	av.=4.28	md=5.00	dev.=0.89
8.25) College textbooks improve my learning.	Strongly Agree	Strongly Disagree	n=490	av.=3.67	md=4.00	dev.=1.11
8.26) Professors' use of instructional technology improves my learning.	Strongly Agree	Strongly Disagree	n=488	av.=4.14	md=4.00	dev.=0.88
8.27) Online classes are academically rigorous.	Strongly Agree	Strongly Disagree	n=489	av.=3.65	md=3.00	dev.=0.96
8.28) Traditional on-campus classes are academically rigorous.	Strongly Agree	Strongly Disagree	n=489	av.=3.68	md=4.00	dev.=0.94
^{8.29)} Students learn well in online classes.	Strongly Agree	Strongly Disagree	n=492	av.=3.41	md=3.00	dev.=1.04
^{8.30)} Students learn well in traditional on-campus classes.	Strongly Agree	Strongly Disagree	n=490	av.=4.15	md=4.00	dev.=0.78
8.31) Students learn well in hybrid/blended courses (mix of both online and on-campus).	Strongly Agree	Strongly Disagree	n=491	av.=3.72	md=4.00	dev.=0.97
8.32) Learning information from my classes is important to me.	Strongly Agree	Strongly Disagree	n=490	av.=4.52	md=5.00	dev.=0.65
8.33) I enjoy learning new information.	Strongly Agree	Strongly Disagree	n=492	av.=4.54	md=5.00	dev.=0.65
^{8.34)} I enjoy being challenged in my classes.	Strongly Agree	Strongly Disagree	n=491	av.=4.08	md=4.00	dev.=0.93
^{8.35)} The information I learn in my classes will benefit me in the future.	Strongly Agree	Strongly Disagree	n=490	av.=4.42	md=5.00	dev.=0.75
8.36) Receiving a good grade in my classes is important to me.	Strongly Agree	Strongly Disagree	n=491	av.=4.72	md=5.00	dev.=0.58